



### **BEFORE YOU BEGIN**

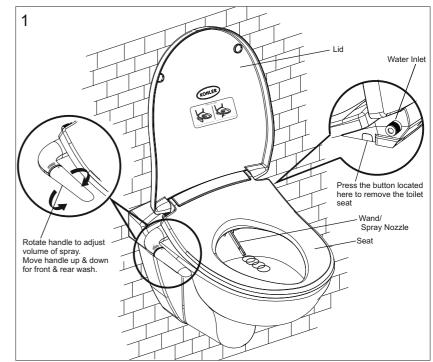
Thank you for choosing the Bold Look of Kohler. Kohler craftsmanship offers you a rare combination of proven performance and graceful sophistication that will satisfy you for years to come. The quality and dependability of your Kohler Puretide™ bidet seat will surpass your highest expectations. We are very proud of our products here at Kohler and we know you will be too. Please take a few minutes to study this manual. Pay special attention to the Care and Cleaning instructions. All information in this manual is based upon the latest product information available at the time of publication. At Kohler, we constantly strive to improve the quality of our products. We reserve the right to make changes in product characteristics, packaging or availability at any time without notice.

## ORDERING INFORMATION

1. PURETIDE™ Toilet Seat with Bidet functionality	K-72757IN
2. Odeon Wall Hung bowl with Puretide™ bidet seat	K-8750IN
3. Odeon Wall Hung with external tank with Puretide™ bidet seat Includes Odeon™ Wall-Hung Toilet Bowl Includes Odeon™ Dual Flush Tank for Wall Hung Bowl Includes Puretide™ bidet Seat.	K-17662IN K-17663IN

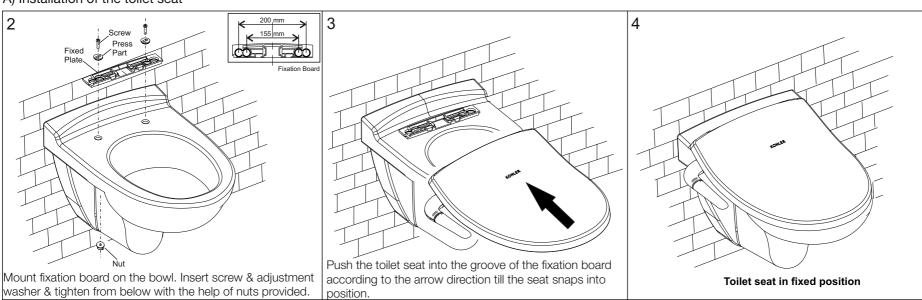
### LAYOUT OF PURETIDE™

Figure 1

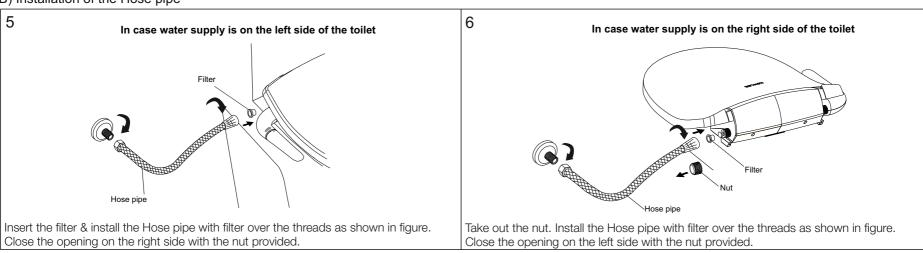


### **INSTALLATION GUIDELINE**

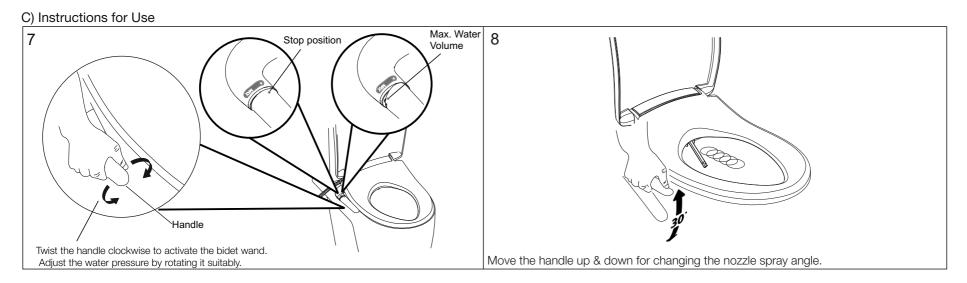
#### A) Installation of the toilet seat



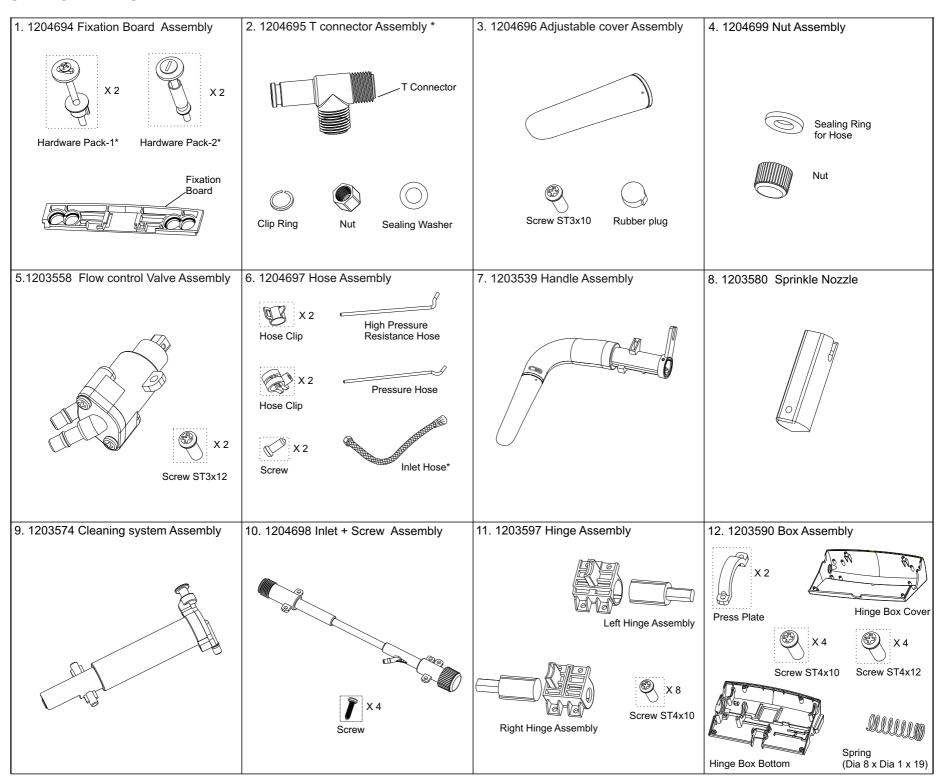
## B) Installation of the Hose pipe



CAUTION : After connecting the hose pipe to one inlet, close the inlet on the opposite side with the nut provided.



## SERVICE PARTS



<sup>\*</sup> Parts supplied along with the seat.

## Important Notice for Care, Cleaning and Daily use.



Do not stand, knock or stack heavy objects on the toilet seat. The load could damage the toilet seat.

Clean the outside surface of your toilet seat with mild soap and warm water. Wipe the surface completely dry with a clean soft cloth.

Do not use any abrasive cleaners as they will scratch and dull the surface. Avoid any detergents, disinfectants or cleaning products. Avoid contact with abrasive chemicals and solvents such as nail polish removers, thinners and after shave lotions as they may damage the surface of your toilet seat.

To prevent any possible damage to the seat & it's components, do not use strong acidic or strong alkaline cleaners. If the surface becomes excessively dirty, please use a mild general purpose cleaner.

During closure, allow the seat to drop down at it's own pace. Do not force the closure as it may damage the dampers.

Avoid direct exposure to strong lights such as sunlight, ultraviolet lamps, etc.

# WARRANTY POLICY

Kohler plumbing products are warranted to be free of defects in material and workmanship for 2 years in residential application and 1 year for non-residential application from the date of purchase.

Kohler India and its Authorized Service Franchisee will make unit repairs or replacements under this warranty within a reasonable period of time, as determined by Kohler India or its Authorized Service Franchisee performing the repair or replacement.

Kohler is not responsible for labor charges, installation or other incidental or consequential costs. To obtain warranty service, contact Kohler India either through your Dealer, Plumbing Contractor or by calling number given below.

This warranty does not cover problems arising from poor/insufficient water quality beyond the recommended limits, excessive water impurities/hardness beyond the norms of drinking water, excessive humidity or improper care and cleaning.

This is Kohler Co.'s exclusive written warranty.

Contact us at: India Customer Service Center, Kohler India Corporation Pvt. Ltd., 6th Floor, Office Tower, Ambience Island, NH-8, Gurgaon, Haryana - 122001 (Customer Care:1800-103-2244, Monday-Saturday from 10:00AM to 06:00PM)