







#### **Contents**







INTRODUCTION History MADE by ANN SACKS

**CORE COLLECTIONS** Apex Elements Mason Modern Provençal Shapes Vistas

**DESIGNER COLLECTIONS** Barbara Barry Lisa Hunt Robert Kuo Kelly Wearstler







FINISHING TOUCHES Trims & Moldings Trim Profiles

**DESIGNING WITH MADE BY ANN SACKS** Inspiration Specification Translation Completion

THE BASICS Color on Demand Color Palette Sizes & Shapes Showrooms Acknowledgments



#### MADE BY ANN SACKS

**HANDMADE BY US. EXCLUSIVELY FOR YOU.** MADE BY ANN SACKS<sup>TM</sup> is a highly curated line of tile conceived, crafted and refined all under one roof in Portland, Oregon.

**EVERY TILE THAT'S MADE BY ANN SACKS** begins its colorful journey as a lump of clay. Using time-honored techniques, sustainable practices and the latest in technology, the tile is meticulously crafted into a living piece of handmade art.

**MADE BY ANN SACKS** adds a mark of excellence to our story, with a refined and curated line that offers custom capabilities and even more compelling choices.

**THIS IS OUR HANDCRAFTED SIGNATURE LINE,** and it's at the heart of everything Ann Sacks stands for.










### $Apex \\ \text{made by ann sacks}^{\text{\tiny{M}}}$

With designs named for some of the most magnificent peaks and beautiful flora in the Pacific Northwest, Apex creates a sculptural statement with its grand, three-dimensional forms. This collection of geometric stoneware shapes is offered in fourteen artisan glazes in both matte and gloss finishes. When installed, light and shadow move across the tile surface, creating a captivating visual effect.



















G.

E.

- A. SIERRA HEXAGON 8.75" x 8.75"
- **B.** TRILLIUM SQUARE  $8" \times 8"$
- c. shasta double hexagon 8.75" x 8.75"
- **D.** RAINIER TRIANGLE 7.75" x 7.75"
- $\textbf{E. PAULINA DIAMOND} \ \ 5'' \times 8.8''$
- **F.** OPAL SWISS CROSS 7.75" x 7.75" x .75"
- **G.** COPPER CONCAVE BAMBOO  $3" \times 8.75" \times .62"$
- MATERIAL Stoneware. **COLOR** Available in curated palette of MADE by ANN SACKS Stoneware glazes. Field tiles shown in Blue Mist Matte 2015 Previous page: Apex, Copper Concave Bamboo 3"x 8.75" in Vert Gloss. Facing Page: Apex Sierra Hexagon and Shasta Double Hexagon in White Shimmer Matte 2020.


RECOMMENDED USE & REQUIREMENTS Suitable for all indoor vertical applications, including shower walls. Stoneware not recommended for outdoor use in freeze/thaw climates. Metallic glazes not recommended for wet areas.



#### *Elements*

MADE BY ANN SACKS™

Because certain choices should be elementary, our Elements collection offers a wide range of simple, geometric formats in both Earthenware and Stoneware across our full color spectrum.




**A.** PLAIN 6" x 6" **B.** PLAIN 3" x 6" **C.** PLAIN 3" x 8" **D.** PLAIN  $3" \times 9"$  **E.** PLAIN  $2" \times 8"$  **F.** PLAIN  $4" \times 8"$ G. PLAIN  $8" \times 8"$  H. PLAIN  $4" \times 4"$  I. PLAIN  $2" \times 4"$ **J. PLAIN** 9" x 9"

MATERIAL Tiles A, B, C, D, E, F, H,I available in Earthenware and Stoneware. Tiles G, J available in Stoneware only.

 ${f color}$  Available in all MADE by ANN SACKS  $Ear then ware\ and\ Stone ware\ glazes.\ \textit{Field tiles shown}$ in Cashmere Grey Gloss CAP14. Previous page: Elements 2"x 8", 3"x 6", 6"x 6", Contemporary Base,

Contemporary Crown in Currant Gloss. Facing page: Elements Blue Galena Gloss 2050 and New Lagoon Gloss

**RECOMMENDED USE & REQUIREMENTS** Suitable for indoor flooring, light-use counters and all indoor vertical applications, including shower walls. Not recommended for outdoor use in freeze/thaw climates. Crackle and transparent glazes not recommended for wet areas. Crackle glazes must be sealed.













D.

**A.** FIELD 4" x 12" **B.** FIELD 4" x 16" **C.** FIELD 6" x 12" **D.** FIELD 6" x 16"

MATERIAL Tiles shown on this page are available in Earthenware only.


**COLOR** Available in all MADE by ANN SACKS Earthenware glazes. Field tiles shown in Cashmere Grey Gloss CAP14. Facing page: Elements Formatti 4"x 12" in Soft White Gloss.

RECOMMENDED USE & REQUIREMENTS Suitable for all indoor vertical applications, including shower walls. Suitable for light-use residential floors. Earthenware not suitable for outdoor use. Crackle and transparent glazes not recommended for wet areas. Crackle glazes must be sealed.



# Mason made by ann sacks $^{^{\mathrm{M}}}$

This rustic masonry brick is transformed in-house by our artisans, who hand-glaze every piece. With our exclusive palette of matte and crackle glazes that pool and break over each surface, Mason stacks up beautifully for a backsplash, feature wall or fireplace. Available in stock and ready to ship.



A. CRYSTAL B. MURPHY MATTE C. LICHEN D. FADED DENIM E. POSEIDON BLUE F. DEEP MIDNIGHT G. OBSIDIAN All Mason tiles measure 2" x 8".

MATERIAL Brick. **COLOR** Available in a palette of seven glazes shown. Previous page: Mason Brick in Obsidian Gloss G2068. Facing page: Mason Brick in Murphy Matte 2057.

**RECOMMENDED USE & REQUIREMENTS** Suitable for all indoor wall applications — not suitable for usage in wet areas. Outdoor use subject to climate and method of installation.





## Modern made by ann sacks $^{\text{\tiny{M}}}$

Crisp geometry, fluid details and virtually limitless applications are hallmarks of our Modern collection. Developed in our signature Stoneware body and paired with glazes that break beautifully at the edges, each individual tile creates a subtle play of shadow and light. The collective effect is dramatic.






















A. PEAK  $8" \times 8"$  B. MOON  $8" \times 8"$  C. VALLEY  $8" \times 8"$ **D.** SPLIT  $8" \times 8"$  **E.** RIBBED MOON  $8" \times 8"$ **F.** TRIANGLE  $10'' \times 10''$  **G.** RIBBED TRIANGLE  $10'' \times 10''$ 

MATERIAL Stoneware. **COLOR** Available in all MADE by ANN SACKS Stoneware glazes. Field tiles shown in Blue Mist Matte M2015. Previous Page: Modern Criss Cross in White Shimmer Matte 2020. Facing Page: Modern Ribbed Moon in Blue Mist Matte 2015.

RECOMMENDED USE & REQUIREMENTS Suitable for all indoor vertical applications, including shower walls. Not recommended for outdoor use in freeze/thaw climates.



A. CRISS CROSS  $3" \times 9"$  B. RECTANGLE  $3" \times 9"$ c. PEAKED DIAMOND CURVED  $3'' \times 9''$ **D.** SPLIT LEFT  $3'' \times 9''$  **E.** SPLIT RIGHT  $3'' \times 9''$ F. RIBBED PEAKED DIAMOND CURVED  $3" \times 9"$ **G.** RIBBED RECTANGLE  $3'' \times 9''$ 

MATERIAL Stoneware. **COLOR** Available in all MADE by ANN SACKS Stoneware glazes. Field tiles shown in Blue Mist Matte M2015. Facing page: Modern Split Left and Right and Elements 2"x 8" field in Flannel Matte 2017.

G.

**RECOMMENDED USE & REQUIREMENTS** Suitable for all indoor vertical applications, including shower walls. Not recommended for outdoor use in freeze/thaw climates.




# $\begin{array}{c} Provençal \\ \text{made by ann sacks}^{\text{\tiny{M}}} \end{array}$

Handcrafted by our artisans in Portland, Oregon, the Provençal collection's straight-edge detail and soft, textured surface provide the perfect medium to showcase a curated glaze palette of vibrant brights to warm neutrals.







**A.** FIELD 6" x 6" **B.** FIELD 4" x 4" **C.** FIELD 3" x 3" **D.** FIELD 3" x 8" **E.** FIELD 3" x 6" **F.** FIELD  $4" \times 8"$  **G.** FIELD  $2" \times 4$ 

MATERIAL Earthenware.

**COLOR** *Quick Ship Colors*: Blanc, Crème, Métallique, Nuage, Rose. Standard Ship Colors: Bleu, Gris, Herbes, Jaune, La Mer, Marine, Orange, Pètale, Rouge Field tiles shown in Rose. Previous page: Provençal 3"x 8" in Rose. Facing page: Provençal 4"x 4" field in Herbes P1005.


**RECOMMENDED USE & REQUIREMENTS** Suitable for all residential interior vertical applications. Light use, residential indoor flooring, preferably powder rooms and baths (gloss glaze may scratch in high traffic or where grit from shoes is prevalent). Suitable for use on shower walls (except Métallique). Not suitable for

# $Shapes \\ \text{made by ann sacks} \\ \text{``}$

MADE Shapes is a dynamic and versatile collection, encapsulating the best of design influences. Available in either Earthenware or Stoneware with over 100 color choices, these patterns are bold, creative and distinctive.







A. ARABESQUE FLAT 6" x 6"

**B.** SWISS CROSS  $4'' \times 4''$  **C.** FAVO  $3'' \times 6''$ 

**D.** MARRAKECH 1  $4" \times 6"$  **E.** MARRAKECH 2  $4" \times 6"$ 

**F.** CHEVRON LEFT  $2" \times 6"$  **G.** CHEVRON RIGHT  $2" \times 6"$ 

**H.** HEXAGON  $4" \times 4"$  **I.** SCALLOP  $6" \times 5"$ 

 $\begin{tabular}{ll} \textbf{MATERIAL} & Earthenware and Stoneware. \end{tabular}$ Favo available in Earthenware only. **COLOR** Available in all MADE by ANN SACKS Earthenware and Stoneware glazes. Field tiles shown in Candle White Gloss 102. Previous page: Shapes Swiss Cross in Chalkboard Matte and Black Pearl Gloss. Facing page: Shapes Favo in Candle White Gloss 102.


**RECOMMENDED USE & REQUIREMENTS** Suitable for all indoor vertical applications, including shower walls. Earthenware not suitable for outdoor use. Stoneware not recommended for outdoor use in freeze/thaw climates. Crackle and transparent glazes not recommended for wet areas. Crackle glazes must be sealed.

## Vistas MADE BY ANN SACKS™

Inspired by the proportional scale of Mid-Century Modern design, Vistas uses the layering of two glazes on a single 3" x 9" tile to create a two-tone effect. Vistas is available in three distinctive styles — Half Horizontal, Half Vertical and Quarter Vertical — as well as a curated color palette. Mix and match two-tone designs or pair with a solid 3" x 9" field tile to create a beautiful, modern tile statement in your home.







- A. HORIZONTAL HALF Flannel/White Shimmer
- **B. VERTICAL HALF** Flannel/White Shimmer
- c. 1/3 SPLIT Flannel/White Shimmer
- **D.** HORIZONTAL HALF New Spiced Ginger/Steelhead
- **E. VERTICAL HALF** New Spiced Ginger/Steelhead
- F. 1/3 SPLIT New Spiced Ginger/Steelhead
- G. HORIZONTAL HALF Vert/Basil
- H. VERTICAL HALF Vert/Basil
- I. 1/3 SPLIT WHITE Vert/Basil

- J. HORIZONTAL HALF Lapis/Aventurine
- K. VERTICAL HALF Lapis/Aventurine
- L. 1/3 SPLIT Lapis/Aventurine
- M. HORIZONTAL HALF New Mercury/Steel
- N. VERTICAL HALF New Mercury/Steel
- o. 1/3 SPLIT New Mercury/Steel

MATERIAL Stoneware. SIZE 3" x 9".

Previous page: Vistas vertical half Flannel/White Shimmer. Facing page: Vistas horizontal half in Vert/Basil.

**RECOMMENDED USE & REQUIREMENTS** Suitable for indoor flooring and all indoor vertical applications, including shower walls. Not recommended for outdoor use in freeze/thaw climates. Metallic glazes not suitable for wet areas.








# Barbara Barry MADE BY ANN SACKS™

Crisp, clean lines and uncluttered forms consistently identify Barbara Barry's work. Her sophisticated design is classic, timeless and fluid. "I find beauty in the fine detail around me. I wish to design in a way that leads to a simple way of gracious living every day." This philosophy is readily apparent throughout our Barbara Barry collection.



**c.** RADIUS  $4" \times 8"$  **D.** RADIUS WEDGE  $2" \times 6"$ **E.** RADIUS HOURGLASS  $4'' \times 4''$ **F.** BEADED  $4'' \times 4''$  **G.** BEADED DIAMOND  $4'' \times 6''$ **H.** BEADED  $3'' \times 5''$  **I.** FRAME RAISED EDGE  $3'' \times 6''$ J. FRAME EMBOSSED EDGE 3" x 6" K. FRAME ELONGATED HEX RAISED EDGE 3.5" x 6" L. FRAME ELONGATED HEX EMBOSSED EDGE 3.5" x 6"

A. RADIUS  $4" \times 4"$  B. RADIUS  $2" \times 4"$ 

MATERIAL Earthenware. Frame collection also available in Stoneware.

**COLOR** Available in all MADE by ANN SACKS Earthenware glazes. Frame collection also available in all MADE by ANN SACKS Stoneware glazes. Field tiles shown in Barbara Barry Pewter Gloss BB07. Previous page: Radius by Barbara Barry 2"x 4", 4"x 4", 4"x 8" Field in Dew Gloss 1011. Facing page: Frame by Barbara Barry Elongated Hex Embossed Edge Field in Barbara Barry Silver Blue Matte BB37.

**RECOMMENDED USE & REQUIREMENTS** Suitable for all indoor vertical applications, including shower walls. Not suitable for floors. Earthenware not suitable for outdoor use. Stoneware not recommended for outdoor use in freeze/thaw climates. Crackle and transparent glazes not recommended for wet areas. Crackle glazes must be sealed.





## Lisa Hunt MADE BY ANN SACKS™

Renowned visual artist Lisa Hunt translates her graphic motifs into stoneware in the MADE Asha Collection. Exploring the spatial and meditative relationships between patterns, Hunt's designs reveal the infinite possibilities of shape and repetition. The curated palette of six glazes reflects hues frequently seen in Hunt's artwork.











a. Asha pomegranate  $4^{\prime\prime} \times 4^{\prime\prime}~$  b. Asha love  $3^{\prime\prime} \times 8^{\prime\prime}~$ c. ASHA ARROWS FIELD 6" x 6" D. ASHA ARROWS LEFT 3" x 9" E. ASHA ARROWS RIGHT 3" x 9" MATERIAL Stoneware.

COLOR Basil, Blue Mist, Chalkboard, Currant, New Bronze Luster, White Shimmer. Custom colors are not available at this time.

Tiles shown in New Bronze Luster. Previous page: Asha by Lisa Hunt, Love 3"x 8" in Blue Mist Mette. Facing page: Asha by Lisa Hunt Arrows 6"x 6" and 3"x 9" Left and Right in White Shimmer Matte.

RECOMMENDED USE & REQUIREMENTS Suitable for all indoor wall applications. Not suitable for floor applications. Suitable for outdoor vertical use

dependent upon climate and method of installation. Opaque and translucent colors are suitable for shower walls. Metallic glazes are suitable for indoor wall applications; not suitable for wet areas. Metallic glazes may develop a patina over time if exposed to acids and are susceptible to staining; please use caution when installing in areas that come into contact with grease.





## Robert Kuo

MADE BY ANN SACKS™

A visit to Robert Kuo's showroom is an aesthetic inspiration. The China-born artisan is famous for mixing modern designs with ancient Chinese techniques. He draws his inspiration from organic forms found in nature as well as timeless motifs of the ancient Han and Ming dynasties. Here, in Robert Kuo Chinois, he blends these techniques with modern insight to make a unique visual statement.















**A.** HUA  $9" \times 9"$  **B.** ICE CRACKLE  $9" \times 9"$  **C.** KUAI  $9" \times 9"$ **D.** LANTERN 9" x 9" **E.** SHAN 9" x 9" **F.** TOAD SKIN  $9" \times 9"$  **G.** DRAGON SWIRL  $9" \times 9"$ 

MATERIAL Stoneware.  ${f color}$  Available in all MADE by ANN SACKS Stoneware glazes. Field tiles shown in Kuo Lake Gloss G2033. Previous page: Chinois by Robert Kuo Lantern Field in Black Pearl 2032. Facing page: Chinois by Robert Kuo Shan field in Cotton Gloss G2006.

**RECOMMENDED USE & REQUIREMENTS** Suitable for all indoor vertical applications, including shower walls. Not suitable for floors. Not recommended for outdoor use in freeze/thaw climates. Crackle and transparent glazes not recommended for wet areas. Crackle glazes must be sealed.





# Kelly Wearstler MADE BY ANN SACKS™

Kelly Wearstler is an award-winning American designer creating elevated and experiential environments. Through her distinctive multifaceted design approach, she curates a wealth of sensory layered experiences into every space, honoring history, location and architecture while infusing an evocative exploration of materiality, color and form. Wearstler's intuitive juxtapositions of the contemporary and vintage, architectural and organic, graphic and instinctual inform and define her transformative worlds within worlds.

### Fade by Kelly Wearstler



A. FAWN  $3'' \times 9''$  B. FOSSIL  $3'' \times 9''$  C. INDIGO  $3'' \times 9''$ **d.** Fawn  $9'' \times 9''$  **e.** Fossil  $9'' \times 9''$  **f.** Indigo  $9'' \times 9''$ G. MARINE  $3'' \times 9''$  H. SHADOW  $3'' \times 9''$  I. SUNSET  $3'' \times 9''$ J. MARINE 9" x 9" K. SHADOW 9" x 9" L. SUNSET 9" x 9" MATERIAL Ceramic (Stoneware body). **COLOR** Limited to colors shown; custom colors are not available at this time. Previous Page: Scout by Kelly Wearstler A, B, C & D in Cotton Matte. Facing Page: Fade by Kelly Wearstler, 3"x 9" in Fossil.

RECOMMENDED USE & REQUIREMENTS Suitable for all indoor wall and floor applications. Suitable for outdoor vertical use dependent upon climate and method of installation.

























**A.** ODE A 3" x 9" **B.** ODE B 3" x 9" **C.** ODE C 3" x 9" **D.** ODE D  $3" \times 9"$  **E.** ERGO B  $3" \times 9"$  **F.** PROSE A  $4" \times 4"$ **G.** ERGO A  $9" \times 9"$  **H.** PROSE B  $2" \times 4"$ 


MATERIAL Stoneware. **COLOR** Available in all MADE by ANN SACKS Stoneware glazes. Field tiles shown in New Spiced Ginger Gloss G2013. Facing Page: Scout, Ode A, B 3"x 9" field in Static Matte M2075.

**RECOMMENDED USE & REQUIREMENTS** Suitable for all indoor vertical applications, including shower walls. Not recommended for outdoor use in freeze/thaw climates.










A. ALISO  $4'' \times 4''$  B. MOTTI  $4'' \times 4''$  C. OBLIQUE  $4'' \times 4''$ **D.** OTTO 4" x 4"

**MATERIAL** Stoneware. **COLOR** Available in all MADE by ANN SACKS Stoneware glazes. Field tiles shown in Flannel Matte M2017. Facing Page: Senso by Kelly Wearstler Aliso 4"x4" in New Spiced Ginger Matte

**RECOMMENDED USE & REQUIREMENTS** Suitable for all indoor vertical applications, including shower walls. Not recommended for outdoor use in freeze/thaw climates.


















A. CRESCENT FIELD  $9'' \times 9''$  B. CRESCENT DECO  $9'' \times 9''$ **c.** HORIZON 1 9" x 9" **D.** HORIZON 2 9" x 9" **E.** REEF 9" x 9" **F.** COASTAL 9" x 9"


**MATERIAL** Earthenware and Stoneware. **COLOR** Available in all MADE by ANN SACKS Earthenware and Stoneware glazes. Field tiles shown in White Shimmer Matte M2020. Previous Page: Tableau by Kelly Wearstler Horizon Field in New Mercury Gloss 2003. Facing Page: Tableau by Kelly Wearstler Crescent Deco Field in White Shimmer Matte M2020.

RECOMMENDED USE & REQUIREMENTS Suitable for all indoor vertical wall applications, including shower walls. Earthenware not suitable for outdoor use. Stoneware not recommended for outdoor use in freeze/thaw climates. Crackle and transparent glazes not recommended for wet areas. Crackle glazes must be sealed.









#### Barbara Barry

a. Barbara barry beaded base molding  $3^{\prime\prime} \times 6^{\prime\prime}$ **B.** BARBARA BARRY BEADED COVE CAP 1.75" x 6" c. Barbara barry beaded trim molding  $1'' \times 6''$ 


MATERIAL Barbara Barry trims available in Earthenware.

**COLOR** Available in all MADE by ANN SACKS Earthenware glazes. Trim pieces shown in Cashmere Grey Gloss CAP14.

#### Contemporary

**D.** BASE  $4.5'' \times 6''$  **E.** PEAKED LINER  $0.75'' \times 6''$ F. RADIUS BULLNOSE LARGE 6" x 6" **G.** CROWN  $3.5" \times 6"$  **H.** CAP  $2.5" \times 6"$ I. CROWN LARGE  $3" \times 8"$  J. STEPPED BASE  $4" \times 8"$ **K.** BOX LINER 0.88" x 8" L. RADIUS BULLNOSE SMALL  $3.5^{\prime\prime} \times 6^{\prime\prime}$ 

**MATERIAL** Earthenware and Stoneware. **COLOR** Available in all MADE by ANN SACKS Earthenware and Stoneware glazes. Trim pieces shown in Cashmere Grey Gloss CAP14. Facing page: Contemporary Base, Contemporary Crown in Currant Gloss. Refer to page 73 for trim profiles.



#### Classic

- **A.** BORDER  $2.4'' \times 6''$  **B.** FLAT LINER  $2'' \times 6''$
- **c.** OGEE 1.75" x 6" **D.** CAP 3" x 6"
- **E.** FANCY BASE  $5" \times 6"$  **F.** PLAIN BASE  $4.5" \times 6"$
- G. FANCY LINER  $1.5'' \times 6''$  H. PLAIN LINER  $1'' \times 6''$

MATERIAL Classic trims available in Earthenware and Stoneware.

**COLOR** Classic trims available in all MADE by ANN SACKS Earthenware and Stoneware glazes. Trim pieces shown in Cashmere Grey Gloss CAP14. Facing page: 2.4" x 6" Classic Border and 3" x 6" Frame by Barbara Barry Raised Edge in Custom Color.

#### **Elements**

- I. HALF ROUND SMALL  $0.6" \times 6"$
- J. FLAT LINER SMALL  $0.5^{\prime\prime} \times 6^{\prime\prime}$
- **K.** QUARTER ROUND 1" x 6"
- L. RADIUS BULLNOSE LARGE 6" x 6"
- M. RADIUS COVE LARGE  $6^{\prime\prime}\times6^{\prime\prime}$
- N. SURFACE BULLNOSE SHORT EDGE  $3^{\prime\prime}\times6^{\prime\prime}$ (also in 2" x 4"; 2" x 8"; 3" x 9"; 4" x 8")
- O. SURFACE BULLNOSE LONG EDGE 3" x 6" (also in
- $2" \times 4"$ ;  $2" \times 8"$ ;  $3" \times 9"$ ;  $4" \times 8"$ ;  $4" \times 12"$ ;  $6" \times 12"$ ;  $4" \times 16"$ ;  $6^{\prime\prime}$  x 16". Stoneware only in 2" x 9")
- P. DOUBLE BULLNOSE LEFT 3" x 6" (also in 2" x 4")
- Q. DOUBLE BULLNOSE RIGHT 3" x 6" (also in 2" x 4")

MATERIAL Elements trims available in Earthenware and Stoneware.

COLOR Available in all MADE by ANN SACKS Earthenware and Stoneware glazes.

BARRY BEADED BASE MOLDING*	BARRY BEADED TRIM MOLDING*	CLASSIC FANCY BASE	CLASSIC PLAIN BASE	CLASSIC OGEE	CLASSIC CAP	CLASSIC BORDER
				77		5
	1" x 6" x 0.38"					
	BARRY BEADED			1.75" x 6" x 1.13"		
	COVE CAP*			CLASSIC FLAT LINER		2.4" x 6" x 0.75"
				R	3" x 6" x 1.25"	CLASSIC FANCY LINER
		_		B	CLASSIC PLAIN LINER	
3" x 6" x 0.5"	1.75" x 6" x 1.13"	5" x 6" x 0.8"	4.5" x 6" x 1.15"	2" x 6" x 0.5"	1" x 6" x 0.5"	1.5" x 6" x 0.85"
CONTEMPORARY CAP	CONTEMPORARY BASE	CONTEMPORARY CROWN LARGE	CONTEMPORARY STEPPED BASE	CONTEMPORARY CROWN	CONTEMPORARY RADIUS BULLNOSE SMALL	CONTEMPORARY RADIUS BULLNOSE LARGE
7						
			L			
2.5" x 6" x 0.5"						
CONTEMPORARY PEAKED LINER						
0.75" x 6" x 0.5"						
CONTEMPORARY BOX LINER						
0.88" x 8" x 0.88"	4.5" x 6" x 1.45"	3" x 8" x 2"	4" x 8" x 0.88"	3.5" x 6" x 1.5"	3.5" x 6" x 0.7"	6" x 6" x 0.65"
ELEMENTS MOLDING RADIUS COVE LARGE $6"\times 6"\times 0.7"$			ELEMENTS SURFACE BULLNOSE LONG EDGE  3" x 6" x .35" (also in 2"x 4" x .35"; 2"x 8" x .35"; 3"x 9" x .35"; 4"x 8" x .35"; 4"x 12" x .35"; 6"x 12" x .35"; 4"x 16" x .35"; 6"x 16" x .35". Stoneware only 2"x 9" x .35")			ELEMENTS MOLDING FLAT LINER SMALL
						0.5" x 6" x 0.35"
ELEMENTS MOLDING RADIUS BULLNOSE LARGE			ELEMENTS SURFACE BULLNOSE SHORT EDGE			ELEMENTS MOLDING HALF ROUND SMALL
6" x 6" x 0.6"			3" x 6" x .35" (also in 2"x 4" x .35"; 2"x 8" x .35"; 3" x 9 x .35"; 4 x 8" x .35")			0.6" x 6" x 0.6"
ELEMENTS DOUBLE BULLNOSE RIGHT 3"x 6" x .35" (also in 2"x 4" x .35")			ELEMENTS DOUBLE BULLNOSE LEFT 3"x 6" x .35" (also in 2"x 4" x .35")			ELEMENTS MOLDING QUARTER ROUND
SHORT EDGE LONG EDGE >			(LONG EDGE SHORT EDGE			
						1" x 6" x 0.5"



## Designing with

## MADE BY ANN SACKS

The limitless possibilities of this bespoke line allow you to smoothly transition from sketch to reality. Our design professionals are here to guide you through the process with the full complement of products that reflect our core values of quality, craftsmanship and service.



1

## INSPIRATION

MADE by ANN SACKS provides a full aesthetic spectrum to create your look — from classic and traditional designs to contemporary styles. 2

## SPECIFICATION

Your sales associate will help interpret your design. Select from over 100 glazes or request a custom color match. Browse our large range of trims for the perfect finish. 3

### **TRANSLATION**

The in-house artisans of Ann Sacks handcraft your tile to your exact specifications. Their craftsmanship and attention to detail bring your vision to life.

# 4

## COMPLETION

For details on ordering, installation and lead time, please consult your Ann Sacks sales associate. We look forward to answering any request.








## Colors | Earthenware



PLEASE NOTE: Variations in color, shade, surface texture and size are natural characteristics of all our products and should be expected. Images shown are representative but may not indicate all variations in these characteristics.

## Colors | Stoneware



<sup>\*</sup>The Apex Collection is available only in indicated colors.

## Colors | Mason







Crystal Matte 200



Lichen Matte M2055



Poseidon Gloss G2058



Faded Denim Matte M2063



Obsidian Gloss G2068



Deep Midnight

G1054

Mason colors only available in Mason tile.

PLEASE NOTE: Variations in color, shade, surface texture and size are natural characteristics of all our products and should be expected. Images shown are representative but may not indicate all variations in these characteristics.

<sup>†</sup> The Asha Collection is available only in indicated colors.




Provençal colors only available in Provençal tile.

\*Quick Ship is available in indicated colors.


## Colors | Vista



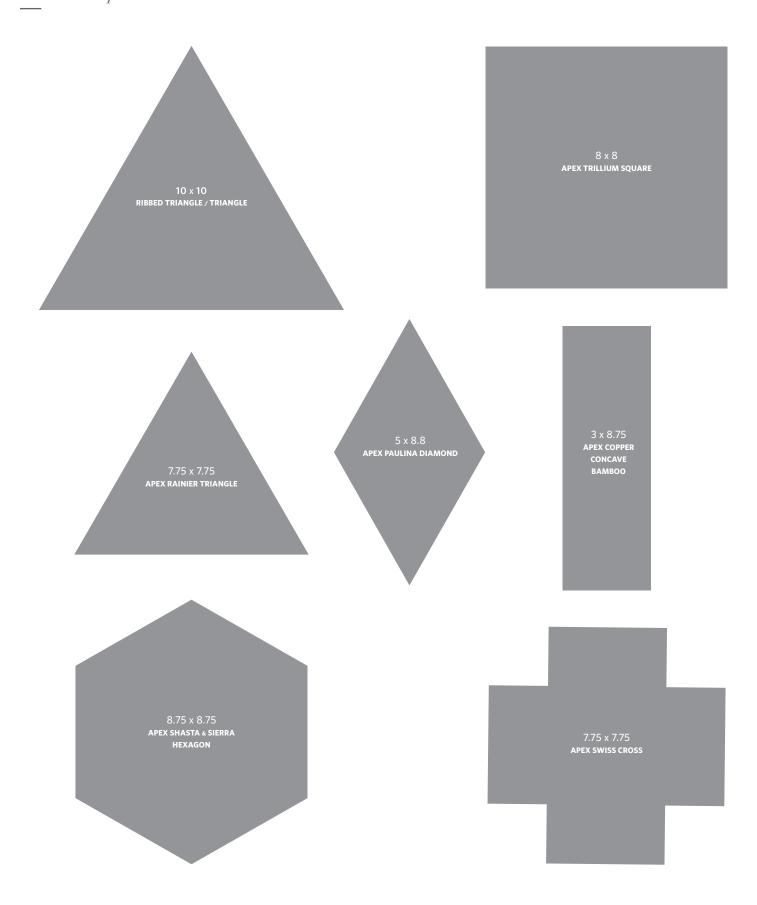
 $Colors \mid Fade$ 



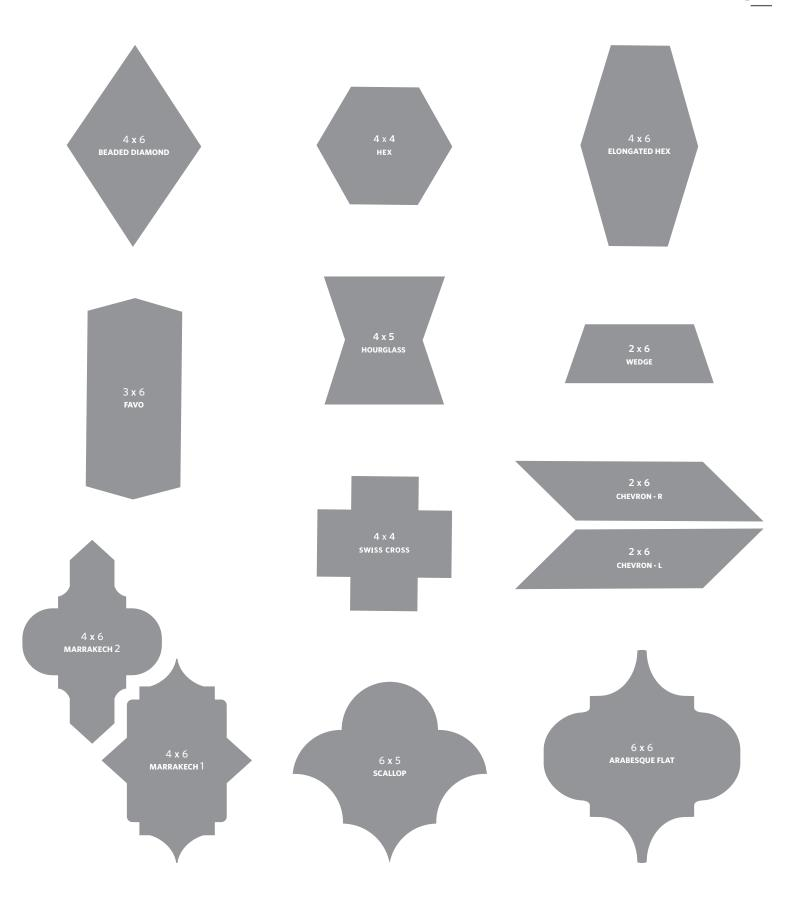
Fade colors only available in Fade tile.



4 x 8	
4 x 12	
6 x 12	
4 x 16	
6 x 16	



Not all sizes available in all collections.



Not all shapes available in both Earthenware and Stoneware.

## Showroom Locations

#### ANN SACKS - AUSTIN

1011 W. 5th Street, Suite 110 Austin, TX 78703 (512) 322-9979

#### ANN SACKS - BOSTON

Boston Design Center 21 Drydock Avenue, Suite 120E Boston, MA 02210 (617) 737-2300

#### ANN SACKS - CHICAGO

222 Merchandise Mart, Suite 100B Chicago, IL 60654 (312) 923-0919

#### ANN SACKS - COSTA MESA

3315 E. Hyland Avenue Costa Mesa, CA 92626 (949) 831-3333

#### **ANN SACKS - DALLAS**

1616 Oak Lawn Avenue Dallas, TX 75207 (214) 742-8453

#### ANN SACKS SLABS - DALLAS

1403 E. Levee Street Dallas, TX 75207

#### ANN SACKS - DENVER

545 South Broadway, Suite 100 Denver, CO 80209 (303) 282-9300 New Location Opening November 2023

### ANN SACKS - HOUSTON

West Avenue at River Oaks 2800 Kirby Drive, Suite A122 Houston, TX 77098 (713) 522-0805

#### **ANN SACKS - KOHLER**

765 Woodlake Road Kohler, WI 53044 (920) 452-7250

#### **ANN SACKS - LOS ANGELES**

8935 W. Beverly Boulevard Los Angeles, CA 90048 (310) 273-0700

#### ANN SACKS - MIAMI

61 NE 40th Street Miami, FL 33137 (305) 572-1212

#### ANN SACKS - NASHVILLE

514 Fontana Drive Nashville, TN 37204 (629) 208-1479

#### ANN SACKS - NEW YORK 18TH

37 East 18th Street New York, NY 10003 (212) 529-2800

#### ANN SACKS - NEW YORK 58TH

204 East 58th Street New York, NY 10022 (212) 588-1920

#### ANN SACKS - LONG ISLAND CITY

Showroom and Slab Gallery 21-01 51st Avenue Queens, NY 11101 (212) 529-2800 Opening September 2023

#### ANN SACKS - PORTLAND

402 NW 9th Portland, OR 97209 (503) 233-0611

#### ANN SACKS - SAN FRANCISCO

2 Henry Adams Street, Suite 125 San Francisco, CA 94103 (415) 252-5889

#### ANN SACKS - SEATTLE

2201 Westlake Avenue, Suite 103 Seattle, WA 98121 (206) 441-8917

#### **ANN SACKS - TROY**

1700 Stutz Drive, Suite 91 Troy, MI 48084 (248) 643-3393

#### ANN SACKS - VANCOUVER, BC

1616 West 2nd Avenue, Suite 101 Vancouver, BC, V6J 1H4, Canada (604) 742-2015

### ANN SACKS - WASHINGTON, DC

1629 14th Street NW Washington, DC 20009 (202) 299-0014

## Please visit ANNSACKS.COM/FIND-A-SHOWROOM

for new showroom locations

## Acknowledgments

#### INSIDE COVER

Design: Studio McGee

Design: Hattie Sparks Collins Photography: Alison Gootee

Photography: Michael Jones

#### PAGES 16, 22, 41

Design: Jean Stoffer Design

Photography: Stoffer Photography Interiors

Design: Max Humphrey

Photography: Christopher Dibble

Design: Meg McSherry Interiors Photography: Joyelle West

Design: Whittney Parkinson Design Photography: Sarah Shields

Design: Denise Morrison Interiors Photography: Chad Mellon

#### PAGES 28, 46

Design: Form + Field

Photography: John Merkl, Brad Knipstein

Design: Noelle Interiors

Photography: Lauren Pressey Photography

Design: Bickley & Co Design Photography: Margaret Rajic

#### PAGE 34

Design: Kelle Contine Interior Design Photography: Casey Woods Photography

Design: Janet Gust Design Group Photography: Julie Soefer

#### PAGE 38

Design: Meredith Owen Interiors Photography: Molly Culver

### PAGE 42

Design: Chad Mellon

### PAGE 49

Design: Studio Thomas James Photography: Costa Christ Media

Design: Povero & Company Photography: Noe Dewitt

Design: Jean Stoffer

Photography: Stoffer Photography Interiors

Inside front cover: Elements 2"x 8" field in Narwhal