# robern

# Features

- Modular Vanity Build arrays both stacked and ganged
- Mates to both H1D18 (7.5" high) & H2D18 (15" high) Series
- Handleless ergonomic continuous drawer
- Tip-out front storage version allows for standard undermount sink

# Construction

- All aluminum and glass construction designed for disassembly and recycle, aluminum structural frame and drawer sides, glass drawer fronts, and safety backed glass drawer bottom
- Constructed for wall hanging loads with stone tops
- Glass fronts and optional side kits are replaceable
- Includes installation hardware using secure structural bolts
- Glass side kits sold separately

# **Codes / Standards Applicable**

• Optional Night Light is ETL certified to:

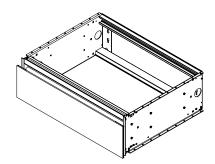
- UL 2108
- CSA Standard C22.2 No. 250

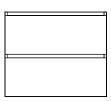
# Dimensions

Height: 7-1/2" (191 mm) Width: 24-1/8" (613 mm) - with side kits installed Depth: 18-3/4" (476 mm)

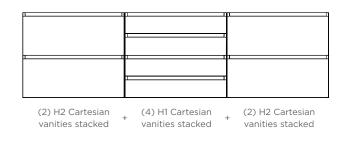
# Options

- Choice of front Tip out, split plumbing drawer, or full width drawer
- Integrated LED night light (L) Light bar built into top frame provides drawer illumination
- Glass finish options: Mirror, patterned glass, and back painted glass gloss or matte
- Other widths available 12" (308 mm) / 30" (765 mm) / 36" (918 mm)
- 15" (381 mm) drawer height available H2
- Larger depth available 21-3/4" (552 mm) D21





Two H2 - 15" (381 mm) Cartesian vanities stacked Total height 30" (762 mm)



### **Model Number Kev** Width Height Drawer Style Glass Finish Night light Option Depth VM 24 H1 D18 T = Tip-Out 11 = Tinted Grey Mirror 22 = Beach N = Base Unit (Not Included) 20 = Black 26 = Matte White L = 5000K 21 = White 27 = Matte Gray S = Selectable 2700K / 4000K 28 = Matte Black 60 = Reeded White

# 12 = Satin Bronze

19 = Satin White

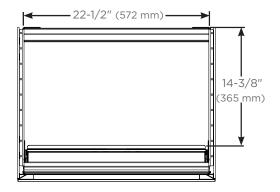
61 = Reeded Brass

# **Electrical System**

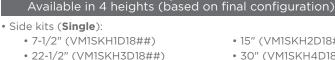
• Night light option - 12VDC plug-in transformer Locate wall outlet as per installation instructions 209-1231

# **Optional Accessories**

• Robern Engineered Stone Tops and porcelain sink available



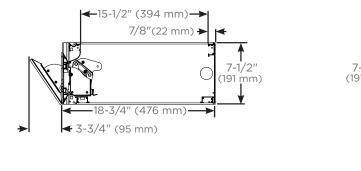
Top view for plumbing and sink clearance



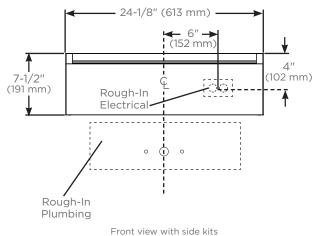
**Modularity Accessories** 

- Side kits (Pair):
- 7-1/2" (VM2SKH1D18##)
  - 22-1/2" (VM2SKH3D18##)
- Ganging kits:
  - 7-1/2" (VMGKITH1)
  - •22-1/2" (VMGKITH3)
- Alcove finishing kits:
  - 7-1/2" (VMAKITH1)
    - 22-1/2" (VMAKITH3)

- 15" (VM1SKH2D18##)
- 30" (VM1SKH4D18##)
- 15" (VM2SKH2D18##)
- 30" (VM2SKH4D18##)
- 15" (VMGKITH2)
- 30" (VMGKITH4)
- 15" (VMAKITH2)
- 30" (VMAKITH4)



Side views for plumbing and sink clearance with door front



**Installation Notes** 

# Install this product according to the installation guide 209-1231.

- The Robern Engineered Stone Tops and porcelain sinks are recommended for this vanity.
- Special site preparation is required. Wall bracing and Robern supplied hardware are recommended.
- If a sink will be installed, the plumbing must be roughed into the plumbing cutout area of the vanity. Refer to the sink rough-in and the vanity rough-in for proper placement. The water supply and drain lines must be installed before installing the vanity.

VM24H1D18T - Specification Sheet Page 2 of 2 229-1059 07262022

Robern, Inc | 701 N. Wilson Ave, | Bristol, PA 19007