robern

Features

- Modular Vanity Build arrays both stacked and ganged
- Mates to both H1D18 (7.5" high) & H2D18 (15" high) series vanities
- Handleless ergonomic continuous drawer
- False Front version allows for standard undermount sink

Construction

- All aluminum and glass construction aluminum structural frame and glass drawer front
- Constructed for wall hanging loads with stone tops
- Includes installation hardware using secure structural bolts
- Glass fronts and optional side kits are replaceable
- Glass side kits sold separately

Codes / Standards Applicable

• Optional Night Light is ETL certified to:

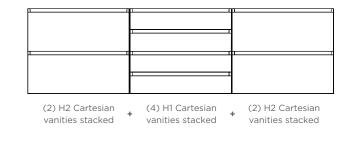
- UL 2108
- CSA Standard C22.2 No. 250

Dimensions

Height: 7-1/2" (191 mm) Width: 30-1/8" (765 mm) - with side kits installed Depth: 18-3/4" (476 mm)

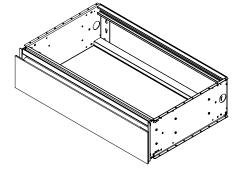
Options

- Choice of False Front, Front Tip Out, Split Plumbing Drawer, or Full Drawer
- Integrated night light with light bar built into top frame provides drawer illumination and for wayfinding light in either 2700 kelvin or 4000 kelvin
- Glass finish options: Mirror, patterned glass, and back painted glass gloss or matte
- Other widths available
- Standard depth available 21-3/4" (552 mm) D21



Model Number Key

VM	Width 30	Height H1	Depth D18	Drawer Style R = False Front	Glass Fir 11 = Tinted Grey Mirror 20 = Black 21 = White	nish 22 = Beach 26 = Matte White	Night light Option N = Base Unit (Not Included) S = Selectable 2700K / 4000K
						27 = Matte Gray 28 = Matte Black 60 = Reeded White 61 = Reeded Brass 12 = Satin Bronze	
						19 = Satin White	

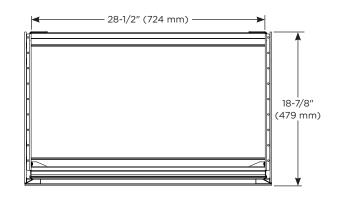


Electrical System

• Night light option - 12VDC plug-in transformer Locate wall outlet as per installation instructions 209-1231

Optional Accessories

• Robern Engineered Stone Tops and porcelain sink available



Modularity Accessories
Available in 4 heights (based on final configuration)• Ganging kits:
• 7-1/2" (VMGKITH1)
• 22-1/2" (VMGKITH3)• 15" (VMGKITH2)
• 30" (VMGKITH4)• Alcove finishing kits:
• 7-1/2" (VMAKITH1)
• 22-1/2" (VMAKITH1)
• 30" (VMAKITH2)
• 30" (VMAKITH4)

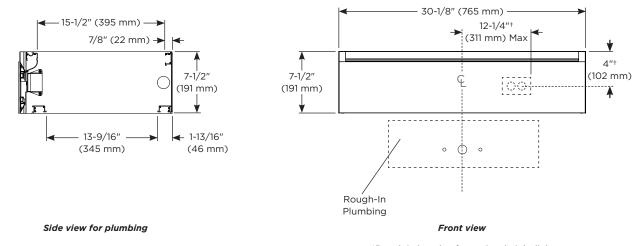
• 15" (VM1SKH2D18##)*

• 30" (VM1SKH4D18##)*

15" (VM2SKH2D18##)*
30" (VM2SKH4D18##)*

- Side kits (Single):
 - 7-1/2" (VM1SKH1D18##)*
 - 22-1/2" (VM1SKH3D18##)*
- Side kits (Pair):
 - 7-1/2" (VM2SKH1D18##)*
 - 22-1/2" (VM2SKH3D18##)*
- *## See Robern Price Book for a list of available finish options





⁺Rough in location for optional night light

Installation Notes

Install this product according to the installation guide 209-1231.

- The Robern Engineered Stone Tops and porcelain sinks are recommended for this vanity.
- Special site preparation is required. Wall bracing and Robern supplied hardware are recommended.
- If a sink will be installed, the plumbing must be roughed into the plumbing cutout area of the vanity. Refer to the sink rough-in and the vanity rough-in for proper placement. The water supply and drain lines must be installed before installing the vanity.

VM30H1D18R - Specification Sheet Page 2 of 2 229-1451_07262022

Robern, Inc | 701 N. Wilson Ave. | Bristol, PA 19007