

Taut K-74013T-4E2-CP

Single control lav faucet w drain eco flow



Product Group

Commercial Products

Product Specifications

Packaged Product Weight (kg)

Product Recycled Content 0%

Product Recyclable Content 100%

Product Life time (years) 10

Product Application Residential

Use Phase Specifications

Flow rate (gal/min) N/A
User Frequency (Events/year) 5850
Annual Cleaning Frequency (times) 365

Cleaner 10 ml, 1% sodium lauryl sulfate

Greenhouse Gas Emission (kg CO2- eq.)

Material & Manufacturing

Use & Maintenance 5

Water Intensity (m3)

Material & Manufacturing 0.24
Use & Maintenance 2.2

Manufacturing Locations

Nanchang- China

Believing in Better

We believe in a better world. We are passionate about protecting the environment and enhancing the quality of life for current and future generations. And that means designing products that look beautiful and deliver exceptional performance, while being as sustainable as possible.



EPD_74013T-4E2-CP_A ©2021 Kohler Co.

Environmental Product Declaration

Commercial Products



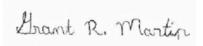
Program Operator Name, Address, **UL** Environment Logo, and Website General Program Instructions Program Operator Rules V2.3 February 2018 and Version Number Location of Explanatory Material Nanchang- China Kohler Co. **Declaration Holder and Address** 444 Highland Drive, Kohler, WI **Declaration Number** 4788111728.267.1 Declared Product and Functional Unit Single Metering Lav faucet- Commercial **Product Definition** Single control lav faucet w drain eco flow PCR for Building-Related Products and Services. Adapted for UL Environment from the range of Environmental Product Declarations of Institute Construction and Environment e.V. Reference PCR and Version Number (IBU). Part A (v.3): Calculation Rules for the Life Cycle Assessment and Requirements on the Project Report. Part B: Kitchen and Bath Fixture Fittings and Accessory Products Markets of Applicability Asia -Pacific Date of Issue 01-Oct-21 Period of Validity 5 Years **EPD Type Product Specific EPD Scope** Cradle-to-grave Year of Reported Manufacturer Primary Data 2019-2020 SimaPro v. 8.4.0.0 LCA Software and Version Number **Ecoinvent 3** LCIA Database(s) and Version Numbers DATASMART LCI Package (USEI 2.2) TRACI 2.1 v1.04 CML-IA baseline v3.04 LCIA Methodology and Version Number Cumulative Energy Demand (CED) v1.09 Applicable Green Building LEED v4/BD+C/Materials and Resources/Building Product Disclosure and Optimization-Certifications Schema **Environmental Product Declarations**

Kohler Co. 1 EPD_74013T-4E2-CP_A



The PCR review was conducted by:

This declaration was independently verified in accordance with ISO 14025:2006. The UL Environment "Part A: calculation Rules for the Life Cycle Assessment Reuirements on the Project Report" v3.0 (December 2017), based on CEN Norm EN 15804 (2012) and ISO 21930:2017, serves as the core PCR, with additional considerations from the USGBC/ UL Environment Part A Enhancement (2017).



INTERNAL



EXTERNAL

This life cycle assessment was conducted in accordance with ISO 14044 and reference PCR by:

This life cycle assessment was independently verified in accordance with ISO 14044 and the reference PCR by:

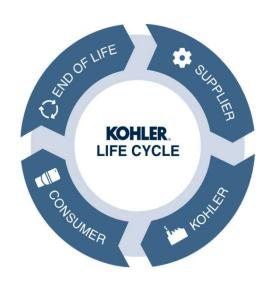
) fromos fori

Thomas Gloria, Life-Cycle Services, LLC

LIMITATIONS: 1) Environmental declarations from different programs (ISO 14025) may not be comparable; 2) Comparison of the environmental performance using EPD information shall be based on the prodcut's use and impacts at the building level, and therefore EPDs may not be used for comparability purposes when not considering the building use phase as instructed under this PCR; 3) Full conformance with the PCR allows EPD comparability when all stages of a life cycle have been considered, when they comply with all referenced standards, use the same sub-category PCR, and use equivalent scenarios with respect to constrution work. However, variations and deviations are possible. example of variations: Different LCA software and background LCI datasets may lead to differences results for upstream or downstream of the life cycle stages declared.

This document is an environmental product declaration (EPD) in accordance with ISO 21930. EPDs rely on Life Cycle Assessment (LCA) to provide information on a number of environmental impacts of products over their life cycles.

At Kohler Co., we believe in protecting the environment and enhancing the quality of life for current and future generations. When developing new products, we consider the environmental impact at each stage of a product's existence - from the activities of our suppliers through the end of the product's useful life. Designing for a better world means every choice counts.





Product Description



Melding thoughtful design with reliable performance, TAUT faucet collection brings elegant functionality to your bathroom. Combine with showering component and transform your bathroom.

Additional data can be found at:

 $\frac{\text{https://www.kohlerasiapacific.com/productDetails/74013T-4E2?skuid=74013T-4E2-CP}{4E2-CP}$

Applications and Uses

- Versatile modern design with unique shape complements a variety of décors
- Easy-to-change threaded aerator can be changed with a coin
- · Complete design on faucets and bath spouts pair nicely with showering component, letting you create a cohesive look

Product Standards, Approvals and Certifications

Specified model meets or exceeds the following:

• 0

Technical Data

Name	Applicable Test Standard	Value	Unit
Flow/ Flush Rate	ASME A112.18.1-2018/CSA B125.1-18	0	gallon per minute/ flush
Operational Water Pressure	ASME A112.18.1-2018/CSA B125.1-18	-	N/m2 or PSI



Base Material Content of the Product

Material	Function	Quantity (% By Weight)
Brass	Internal Body Component	55-65
Stainless Steel	Internal Body Component	30-20
Aluminium	Internal Body Component	1-5
Plastic	Internal Body Component	85-90
Balance	Miscellanous hardware and packaging	10-15





KOHLER OPERATIONS

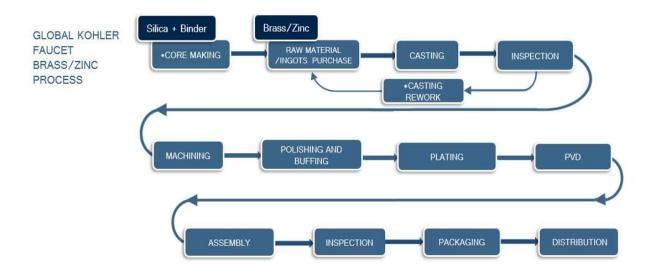
Manufacturing Process Description

Raw Materials are casted into a mold with cavities. After casting, components go through several setps of machining, polishing and buffing before final coating. Depending on the intended color, parts may go through plating and/ or physical vapor deposition processes. Finished products are assembled, inspected and packaged for distirburion.

Manufacturing Locations



Manufacturing Process





Health, Safety and Environmental Aspects during Production

Kohler Co. has established program management guidelines for safety, accident prevention and environmental performance. These systems enable Kohler Co. operations to achieve world-class performance: Kohler Safety Management System (KSMS) and Kohler Environmental Management System (KEMS). The management systems are based on best management practices, and the application of these programs consistently delivers significant results.

Packaging

Faucets are packaged primarily in molded pulp trays and single-wall corrugated containerboard. Blue bags- made of poly propylene- are often used to protect the finish of the faucet and associated product components. Molded pulp and corrugated containerboard are 100% recyclable, and collection is available in most municipalities. Other materials can be recyclable; however, this is dependent on local availability of collection programs.



Conditions of Use

The majority of product use phase environmental impacts are related to energy required to heat up the water. Water consumed in each use cycle is defined by product specifications- flow rate- while proportion of hot and cold water is defined by PCR.

Reference Service Life

Residential Metering Lav faucet- Commercial are assumed to remain in service for 10 years.

Cleaning and Maintenance

Metering Lav faucet- Commercial are assumed to require 365 cleanings per year with 10 ml, 1% sodium lauryl sulfate. These impacts are included within the product use stage of the LCA.



Recycle or Reuse

Collection and processing for zinc and brass product beneficial reuse and recycle are possible, but availability of the technologies depend on disposal locations.

Disposal

Upon PCR default assumsptions, The KOHLER® LCA model assumes 100% of the brass portion of the product, accessories and packaging materials are landfilled.





Description of Declared or Functional Unit

The functional unit represented here refers to a single metering lav faucet- commercial.

Name	Value	Unit
Functional Unit	1	One packaged product with refrenced RSL
Component Breakdown (if applicable)	-	components in 1 pckaged product
Mass	0.10	kg
Thickness (if relevent)	-	cm
Surface Area (if relevant)	-	m2

Estimates and Assumptions

The LCI/ LCA assumptions are mentioned below:

- · Product transport from DC to final customer and from customer to diposal site are modeled based on PCR specifications
- · Product and packaging disposal scenarios are adopted from the PCR specifications
- Building estimated service life (ESL) is assumed to be 75 years
- · Biogenic carbon content is estimated for three types of packaging materials: plywood, corrugate box and kraft paper

Cut-off Criteria

This LCA is in compliance with the cutoff criteria specified in the PCR, as no known processes were excluded from this assessment outside of the specific items listed within the "System Boundary" section below.

Allocation

Impacts are allocated to individual products with a unit process approach. Typically, product mass is used to build the impact allocation factors. Product-specific quality data is also employed to match impacts to products.

Data Sources

Primary manufacturing data is collected directly from Kohler Faucets Operations globally, including North America, Inida and China. Supply chain data is sourced from primary survey results and individual part modeling. Secondary data primarily references the DATASMART and eocinvent 3 LCI databases. Both databases are widely distributed and are referenced within the LCA community. All ecoinvent datasets have been critically reviewed.

Data Quality

Wherever secondary data is used, the study adopts critically reviewed data for consistency, precision and reproducibility to limit uncertainty. The data sources used are complete and representative of North America, India and China in terms of the geographic and technological coverage and are a recent vintage (i.e., less than ten years old). Any deviations from these initial data quality requirements for secondary data are documented in the critically reviewed LCA report. When a product is produced at more than one plant, impacts are weighted by unit volume to produce a single result.



LCA Modeling Scenarios

Transport from gate to the building site (A4)			
Name	Value	Unit	
Fuel type	Diesel		
Liters of fuel	38	l/100 km	
Vehicle Type	Single Unit Truck		
Transport distance	821.869	821.869 km	
Capacity utilization (including empty runs)	89	%	
Gross density of products transported	- kg/m ³		
Capacity utilization volume factor	89	-	

Installation into the building (A5)			
Name	Value	Unit	
Ancillary materials	-	kg	
Net fresh water consumption	-	m ³	
Other resources	-	km	
Electricity consumption	-	kWh	
Other energy carriers	-	MJ	
Product loss per functional unit	-	kg	
Waste material at the construction site before waste processing	0.19	kg	
Output materials resulting from on-site waste processing	-	kg	
Mass of packaging waste- corrugate and paper	0.19	kg	
Biogenic carbon contained in packaging	8.4E-02	kg CO2	
Direct emissions to ambient air, soil and water	-	kg	
VOC Emissions		μg/m3	

Reference service life			
Name	Value	Unit	
Reference service life (RSL)	10	years	

Maintenance (B2)				
Name	Value	Unit		
Maintenance process information	-	-		
Maintenance cycle	3650	Number/RSL		
Maintenance cycle	27375	Number/ESL		
Net freshwater consumption	-	m ³		
Ancillary materials by type- cleaning agent	16.5561	kg		
Other resources	-	kg		
Enrgy input by activity, type, amount	-	kWh		
Other energy carriers by type	-	kWh		
Power output of equipment	-	kW		
Waste materials- cleaning agent	16.5561	kg		
Direct emissions to ambient air, soil and water	-	kg		

Repair (B3)				
Name	Value	Unit		
Repair process information	-			
Inspection process information	-			
Repair cycle	-	Number/RSL		
Repair cycle	-	Number/ ESL		
Net fresh water consumption	-	m3		
Ancillary materials by type	-	kg		
Enrgy input by activity, type, amount	-	kWh		
Waste materials from repair	-	kg		
Direct emissions to air, soil and water	-	kg		
Further assumptions for scenario development				

Replacement (B4)			
Name	Value	Unit	
Reference service life	10	years	
Replacment cycle	7.5	(ESL/RSL)-1	
Energy input by activity, type, amount	-	kWh	
Net fresh water consumption	-	m3	
Ancillary materials by type	-	kg	
Replacement of worn parts	-	kg	
Direct emissions to air, soil and water	-	kg	
Further assumptions for scenario development			

Nama	Malua	11
Name	Value	Unit
Refurbishment process description		
Replacement cycle	1	Cycle/RSL
Replacement cycle	7.5	Number/ESL
Energy input by activity, type, amount	-	kWh
Net fresh water consumption	-	m ³
Material input for refurbishment	-	kg
Waste materials	-	kg
Direct emissions to air, soil and water	-	kg
Futher assumptions for scenario development	-	

Environmental Product Declaration

Commercial Products



Operational energy (B6) and water (B7) use			
Name	Value	Unit	
Net fresh water consumption	0	m3/p/RSL	
Ancillary materials	-	kg	
Energy input by activity, type, amount	-	kWh	
Equipment power output	-	kW	
Characteristic performance	-	kg	
Direct emissions to air, water and soil	-	kg	
Further assumptions for scenario development	-		

End of life (C1-C4)				
Name	Value	Unit		
Assumptions for scenario development				
Collected separately	0	kg		
Collected as mixed construction waste	0	kg		
Reuse	-	kg		
Recycling	-	kg		
Landfill	0	kg		
Incineration	-	kg		
Incineration with energy recovery	-	kg		
Energy conversion	-			
Product or material for final disposition	0	kg		
Removal of biogenic carbon	-	kg CO2		



System Boundaries

	Product Stage		Construction Process Stage			Use Stage			E	End of L	ife Stag	e	Benefits and Loads Beyond the System Boundaries					
Cradle to grave with options	Raw material supply	Transport	Manufacturing	Transport from gate to the site	Assembly/ Install	Use	Maintenance	Repair	Replacement	Refurbishment	Operational energy use	Operational water use	Deconstruction	Transport	Waste processing	Disposal	Reuse-Recovery-Recycling potential	Reference Service Life
Crac	A1	A2	А3	A4	A5	B1	B2	В3	B4	B5	В6	В7	C1	C2	СЗ	C4	D	С.
	х	х	х	х	Х	х	х	Х	Х	Х	Х	Х	Х	Х	Х	х	MND	

Description of the System Boundary Stages Corresponding to the PCR (X = Included; MND = Module Not Declared)

Results of the Assessment

	GWP	ODP	AP	EP	POCP	ADP
Module	(kg CO2 Eq.)	(kg CFC-11 Eq.)	(kg SO2- Eq.)	(kg N-Eq.)	(kg O3-Eq.)	(MJ surplus)
Total	4.58E+01	2.11E-06	2.08E-01	1.79E-01	2.64E+00	4.08E+01
A1- A3	4.65E-01	5.63E-08	2.54E-03	1.56E-03	2.35E-02	3.71E-01
A4	1.20E-02	5.72E-10	7.03E-05	8.20E-06	2.00E-03	2.30E-02
A5	4.61E-04	1.99E-10	4.01E-06	1.18E-06	1.00E-04	1.86E-03
B1	0.00E+00	0.00E+00	0.00E+00	0.00E+00	0.00E+00	0.00E+00
B2	4.91E+00	1.91E-07	2.21E-02	1.95E-02	2.85E-01	4.40E+00
В3	0.00E+00	0.00E+00	0.00E+00	0.00E+00	0.00E+00	0.00E+00
B4	4.04E+01	1.86E-06	1.86E-01	1.58E-01	2.33E+00	3.60E+01
B5	0.00E+00	0.00E+00	0.00E+00	0.00E+00	0.00E+00	0.00E+00
В6	0.00E+00	0.00E+00	0.00E+00	0.00E+00	0.00E+00	0.00E+00
В7	0.00E+00	0.00E+00	0.00E+00	0.00E+00	0.00E+00	0.00E+00
C1	0.00E+00	0.00E+00	0.00E+00	0.00E+00	0.00E+00	0.00E+00
C2	2.85E-04	1.20E-14	2.91E-06	1.72E-07	7.20E-05	6.05E-04
C3	0.00E+00	0.00E+00	0.00E+00	0.00E+00	0.00E+00	0.00E+00
C4	4.62E-05	2.06E-11	3.99E-07	8.19E-08	9.85E-06	1.92E-04



Madula	GWP	ODP	AP Air	EP	POCP	ADP element	ADP fossil fuels	
Module	(kg CO2-Eq.)	(kg CFC-11 Eq.)	(kg SO2-Eq.)	(kg (PO4)3- Eq.)	(kg C2H4 Eq.)	(kg Sb-Eq.)	(MJ, LHV)	
Total	4.58E+01	1.37E-06	1.94E-01	9.78E-02	6.73E-02	1.40E-04	3.49E+02	
A1- A3	4.69E-01	1.76E-08	2.59E-03	7.61E-04	1.10E-04	9.08E-07	5.17E+00	
A4	1.20E-02	4.28E-10	5.66E-05	1.24E-05	2.21E-06	6.34E-08	1.55E-01	
A5	4.62E-04	1.50E-10	3.40E-06	8.77E-07	1.41E-07	4.39E-09	1.27E-02	
B1	0.00E+00	0.00E+00	0.00E+00	0.00E+00	0.00E+00	0.00E+00	0.00E+00	
B2	4.91E+00	1.43E-07	2.02E-02	1.08E-02	7.81E-03	1.55E-05	3.57E+01	
В3	0.00E+00	0.00E+00	0.00E+00	0.00E+00	0.00E+00	0.00E+00	0.00E+00	
B4	4.04E+01	1.21E-06	1.71E-01	8.70E-02	5.94E-02	1.24E-04	3.08E+02	
B5	0.00E+00	0.00E+00	0.00E+00	0.00E+00	0.00E+00	0.00E+00	0.00E+00	
B6	0.00E+00	0.00E+00	0.00E+00	0.00E+00	0.00E+00	0.00E+00	0.00E+00	
B7	0.00E+00	0.00E+00	0.00E+00	0.00E+00	0.00E+00	0.00E+00	0.00E+00	
C1	0.00E+00	0.00E+00	0.00E+00	0.00E+00	0.00E+00	0.00E+00	0.00E+00	
C2	2.86E-04	1.19E-14	2.27E-06	4.70E-07	-4.09E-07	0.00E+00	4.08E-03	
C3	0.00E+00	0.00E+00	0.00E+00	0.00E+00	0.00E+00	0.00E+00	0.00E+00	
C4	4.64E-05	1.55E-11	3.40E-07	7.42E-08	1.43E-08	4.34E-10	1.31E-03	

Module	GWP	ODP	AP	EP	POCP	
wiodule	(kg CO2-Eq.)	(kg CFC-11 Eq.)	(kg SO2-Eq.)	(kg N-Eq.)	(kg O3- Eq.)	
Total	4.58E+01	1.37E-06	1.92E-01	1.79E-01	2.64E+00	
A1- A3	4.69E-01	1.76E-08	2.59E-03	1.56E-03	2.35E-02	
A4	1.20E-02	4.28E-10	5.66E-05	8.20E-06	2.00E-03	
A5	4.62E-04	1.50E-10	3.40E-06	1.18E-06	1.00E-04	
B1	0.00E+00	0.00E+00	0.00E+00	0.00E+00	0.00E+00	
B2	4.91E+00	1.43E-07	2.02E-02	1.95E-02	2.85E-01	
В3	0.00E+00	0.00E+00	0.00E+00	0.00E+00	0.00E+00	
B4	4.04E+01	1.21E-06	1.71E-01	1.58E-01	2.33E+00	
B5	0.00E+00	0.00E+00	0.00E+00	0.00E+00	0.00E+00	
В6	0.00E+00	0.00E+00	0.00E+00	0.00E+00	0.00E+00	
В7	0.00E+00	0.00E+00	0.00E+00	0.00E+00	0.00E+00	
C1	0.00E+00	0.00E+00	0.00E+00	0.00E+00	0.00E+00	
C2	2.86E-04	1.19E-14	2.27E-06	1.72E-07	7.20E-05	
СЗ	0.00E+00	0.00E+00	0.00E+00	0.00E+00	0.00E+00	
C4	4.64E-05	1.55E-11	3.40E-07	8.19E-08	9.85E-06	



Resourc	e Use										
Marabala	RPRe	RPRm	RPRt	NRPRe	NRPRm	NRPRt	SM	RSF	NRSF	RE	FW
Module	(MJ)	(MJ)	(MJ)	(MJ)	(MJ)	(MJ)	(kg)	(MJ)	(MJ)	(MJ)	(m3)
Total	0.00E+00	2.1E+01									
A1- A3	0.00E+00	2.4E-01									
A4	0.00E+00	6E-04									
A5	0.00E+00	2E-06									
B1	0.00E+00	0E+00									
B2	0.00E+00	2E+00									
В3	0.00E+00	0E+00									
B4	0.00E+00	2E+01									
B5	0.00E+00	0E+00									
B6	0.00E+00	0E+00									
B7	0.00E+00	0E+00									
C1	0.00E+00	0E+00									
C2	0.00E+00	0E+00									
C3	0.00E+00	0E+00									
C4	0.00E+00	2E-07									

Module	HWD	NHWD	HLRW	ILLRW	CRU	MFR	MER	EE
wiodule	(kg)	(MJ)						
Total	0.00E+00	9.29E+00	0.00E+00	0.00E+00	0.00E+00	0.00E+00	0.00E+00	0.00E+00
A1- A3	0.00E+00	3.77E-01	0.00E+00	0.00E+00	0.00E+00	0.00E+00	0.00E+00	0.00E+00
A4	0.00E+00	1.79E-03	0.00E+00	0.00E+00	0.00E+00	0.00E+00	0.00E+00	0.00E+00
A5	0.00E+00	8.74E-02	0.00E+00	0.00E+00	0.00E+00	0.00E+00	0.00E+00	0.00E+00
B1	0.00E+00							
B2	0.00E+00	6.17E-01	0.00E+00	0.00E+00	0.00E+00	0.00E+00	0.00E+00	0.00E+00
В3	0.00E+00							
B4	0.00E+00	8.19E+00	0.00E+00	0.00E+00	0.00E+00	0.00E+00	0.00E+00	0.00E+00
B5	0.00E+00							
В6	0.00E+00							
B7	0.00E+00							
C1	0.00E+00							
C2	0.00E+00							
C3	0.00E+00							
C4	0.00E+00	9.00E-03	0.00E+00	0.00E+00	0.00E+00	0.00E+00	0.00E+00	0.00E+00



Ma dla	BCRP	BCEP	BCRK	BCEK	BCEW	CCE	CCR	CWNR
Module	(kg CO2e)	(kg CO2e)	(kg CO2e)	(kgCO2e)	(kg CO2e)	(kg CO2e)	(kg CO2e)	(kg CO2e)
Total	0.00E+00	0.00E+00	8.41E-02	8.41E-02	0.00E+00	0.00E+00	0.00E+00	0.00E+00
A1- A3	0.00E+00	0.00E+00	8.41E-02	0.00E+00	0.00E+00	0.00E+00	0.00E+00	0.00E+00
A4	0.00E+00	0.00E+00	0.00E+00	0.00E+00	0.00E+00	0.00E+00	0.00E+00	0.00E+00
A5	0.00E+00	0.00E+00	0.00E+00	8.41E-02	0.00E+00	0.00E+00	0.00E+00	0.00E+00
B1	0.00E+00	0.00E+00	0.00E+00	0.00E+00	0.00E+00	0.00E+00	0.00E+00	0.00E+00
B2	0.00E+00	0.00E+00	0.00E+00	0.00E+00	0.00E+00	0.00E+00	0.00E+00	0.00E+00
В3	0.00E+00	0.00E+00	0.00E+00	0.00E+00	0.00E+00	0.00E+00	0.00E+00	0.00E+00
B4	0.00E+00	0.00E+00	0.00E+00	0.00E+00	0.00E+00	0.00E+00	0.00E+00	0.00E+00
B5	0.00E+00	0.00E+00	0.00E+00	0.00E+00	0.00E+00	0.00E+00	0.00E+00	0.00E+00
В6	0.00E+00	0.00E+00	0.00E+00	0.00E+00	0.00E+00	0.00E+00	0.00E+00	0.00E+00
В7	0.00E+00	0.00E+00	0.00E+00	0.00E+00	0.00E+00	0.00E+00	0.00E+00	0.00E+00
C1	0.00E+00	0.00E+00	0.00E+00	0.00E+00	0.00E+00	0.00E+00	0.00E+00	0.00E+00
C2	0.00E+00	0.00E+00	0.00E+00	0.00E+00	0.00E+00	0.00E+00	0.00E+00	0.00E+00
C3	0.00E+00	0.00E+00	0.00E+00	0.00E+00	0.00E+00	0.00E+00	0.00E+00	0.00E+00
C4	0.00E+00	0.00E+00	0.00E+00	0.00E+00	0.00E+00	0.00E+00	0.00E+00	0.00E+00

Interpretation

Due to the high degree of value add within the faucet product manufacturing process, the Kohler Operations life cycle stage drives most of the environmental impact categories for maximum faucet products. Exceptions are products that are battery operated such as Metering Lavatory Faucet, where operational energy contributes to consumer use phase impacts dominate the product life cycle. Manufacturing impacts are primarily driven by energy (natural gas and electricity) use. Therefore, projects that improve energy efficiency have been and will continue to be a primary area of focus. Hardware accessories, especially those that contain metals such as brass and steel, also carry a greater contribution toward overall product environmental impact. Mass reduction and material substitution are areas of focus within the supplier operations portion of the product life cycle. Raw material and the product maintenance stages also tend to have significant impacts across certain impact categories.

Further increase in energy efficiency, decrease in process losses, and implementation of supplier sustainability requirements would be the best method to reduce overall environmental impacts. Kohler has direct control over the modes of transportation for raw materials and final products. Finding, vetting, and selecting more local suppliers and incorporating recycled content will further improve the environmental performance of these products. Where applicable, water use reduction efforts will see the greatest return on investment due primarily to the associated reduction in energy required to pump and treat this water. These efforts must be balanced against the product and product system's capacity to operate effectively when less water is available as a motive force.



REFERENCES

PCR Part A	UL Environment and Institut Bauen und Umwelt e.V., Königswinter (pub.): Product Category Rules for Construction Products from the range of Environmental Product Declarations of Institut Bauen und Umwelt (IBU), Part A: Calculation Rules for the Life Cycle Assessment and Requirements on the Background Report. December 2017, version 3. General InformationThe UNSPSC code and the appropriate Construction Specifications Institute (CSI) / Constructions Specifications Canadian (CSC) classification shall be identified for the product category covered by the
PCR Part B	Part B PCR. UL Environment and Institut Bauen und Umwelt e.V. (IBU). Product Category Rules Part B: Applicable Products The Construction Specification Institute (CSI) Masterformat codes that cover the scope of this Part B include: 15400 Plumbing Fixtures and EquipmentCorresponding applicable UNSPSC codes include: 301817 - Faucets or taps 301818 - Faucet and shower heads, jets and parts and accessories 311626 - Hooks 471317 - Restroom supplies 401416 - Valves
• ISO 14025	ISO 14025:2011-10, Environmental labels and declarations — Type III environmental declarations — Principles and
• ISO 14040	procedures. ISO 14040:2009-11, Environmental management — Life cycle assessment — Principles and framework
• ISO 14044	ISO 14044:2006-10, Environmental management — Life cycle assessment — Requirements and guidelines
• ISO 21930	Sustainability in buildings and civil engineering works — Core rules for environmental product declarations of construction products and services
• EN 15804	EN 15804:2012-04: Sustainability of construction works — Environmental Product Declarations — Core rules for the product category of construction product
WaterSense®	US EPA, Office of Wastewater Management http://www.epa.gov/watersense
• ULE 2013	UL Environment, General Program Instructions, 2013.
• OHSAS 18001	Occupational Health and Safety Management Systems - Requirements
• ISO 14001	Environmental Management Systems - Requirements with guidance for use
• ASME A112.19.2/C	SA B45.1 Ceramic Plumbing Fixtures
• ADA	Americans with Disabilities Act - Standards for Accessible Design
• ICC/ANSI A117.1	International Code Council - Accessible and Usable Buildings and Facilities
• CSA B651	Accessible Design for Built Environment
• OBC	Ontario Building Code Section 3.8 - Barrier-Free Design
• ICES-003	Industry Canada, Interference Causing Equipment Standard 003 - Information Technology Equipment (ITE) - Limits and methods of measurement
• FCC part 15	Federal Communications Commission, Title 47, Part 15 - Radio Frequency Devices
DOE-Energy Policy	Act 1992 Department of Energy - Energy Policy Act 1992
• ASME A112.19.14	Six Liter Closets Equipped with a Dual Flushing Device
ADA-Children's Env	ironment ADA Standards for Accessible Design - Clause 604.9
• ASME A112.19.19-0	Vitreous China Nonwater Urinals
GREENGUARD	UL Environment, http://greenguard.org/en/index.aspx