

#### Features

- Oval basin creates a spacious bathing experience
- Integral lumbar support and armrests offer extra comfort while bathing
- Textured bottom surface

# Material

Acrylic

### Installation

- Reversible drain
- Drop-in or undermount

# **Recommended Products/Accessories**

K-576 Undermount installation kit for K-1162/K-1163 baths K-1491 Bath/Whirlpool Pillow K-1601 Bath/whirlpool footstop, removable K-11677 Bath Drain K-23726 Drain treatment K-23732 Tub & shower cleaner K-31796 Above-the-floor bath drain kit K-31798 Bath drain kit



# **Codes/Standards**

CSA B45.5/IAPMO Z124 IAPMO Certification

#### KOHLER<sup>®</sup> Plastic Baths and Receptors Lifetime Limited Warranty

See website for detailed warranty information.

# **Available Colors/Finishes**

Color tiles intended for reference only.

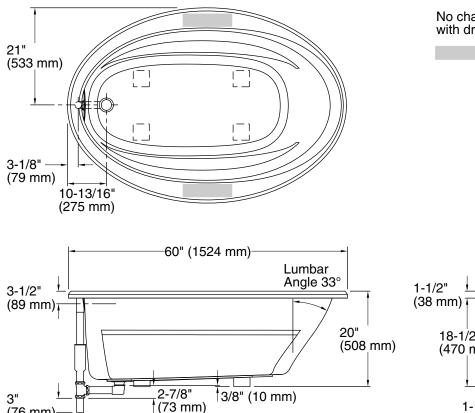
**Color Code Description** 

0 White



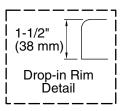


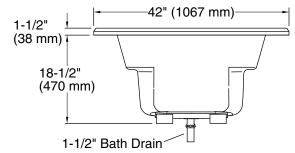
# **Sunward**® 60" x 42" drop-in bath K-1163-S1



No change in measurements if connected with drain illustrated. (K-11677)

#### Recommended faucet area





# **Technical Information**

(76 mm)

All product dimensions are nominal.

Drain location:	Reversible
Basin area, bottom:	43" x 21-9/16" (1092 mm x 548 mm)
Basin area, top:	53-1/2" x 32-1/8" (1359 mm x 816 mm)
Weight:	75 lbs (34 kg)
Minimum floor load:	33 lbs/ft² (161.1 kg/m²)
Water depth:	15" (381 mm)
Water capacity:	57 gal (215.8 L)
Template:	Drop-in, 1042556-7, required, included

# Notes

Measure your actual product for rough-in details.

Install this product according to the installation instructions.

The hot water supply should be 70% of the capacity of the bath or greater. Installations will vary.

Kit is required for under-mount installations (sold separately).

