

Escale®

72" x 36" freestanding bath **K-14037**

Features

- Generous length provides a spacious bathing area
- Integral lumbar support
- Coordinates with other products in the Escale collection

Material

Acrylic

Installation

- Center drain
- Freestanding

Recommended Products/Accessories

K-922 Wall- or -ceiling-mount bath filler K-923 Wall- or -ceiling-mount bath filler K-1601 Bath/whirlpool footstop, removable K-23726 Drain treatment



Codes/Standards CSA B45.5/IAPMO Z124 ASTM E162 ASTM E662

KOHLER® Plastic Baths and Receptors Lifetime Limited Warranty See website for detailed warranty information.

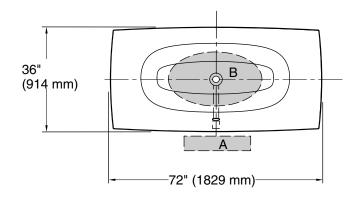


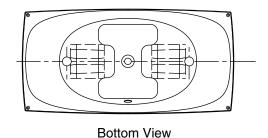




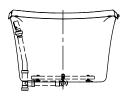
72" x 36" freestanding bath **K-14037**

No change in measurements if connected with drain illustrated. (K-7219)





Lumbar Angle 29° Angle 29° 24-1/8" 21-5/8" (613 mm) (549 mm) 1-1/2" Bath Drain



Technical Information

All product dimensions are nominal.

Drain location: Center

Basin area, bottom: 46-3/4" x 21-5/8" (1187 mm x 549 mm)

Basin area, top: 69-15/16" x 34-3/8" (1776 mm x

873 mm)

Weight: 100 lbs (45.4 kg)

Minimum floor load: 43 lbs/ft² (209.9 kg/m²)

Water depth: 16-1/2" (419 mm)

Water capacity: 71 gal (268.8 L)

Template: Footprint, 1055345-7, required, included

Notes

Measure your actual product for rough-in details.

Install this product according to the installation instructions.

The hot water supply should be 70% of the capacity of the bath or greater. Installations will vary.

