# **KOHLER**<sub>®</sub>

#### Features

- Freestanding design creates a striking focal point in your bathing area
- Integral lumbar support on both ends
- Safeguard<sup>®</sup> slip-resistant surface provides excellent traction underfoot
- Coordinates with Artifacts faucets and accessories

### Material

- KOHLER® enameled cast iron
- Painted exterior in White

### Installation

Freestanding

### **Required Products/Accessories**

K-204 ball-and-claw feet K-7159 1-1/2" pop-up bath drain for freestanding baths

or

K-20027 bath base for freestanding bath K-7159 1-1/2" pop-up bath drain for freestanding baths

#### **Recommended Products/Accessories**

K-23726 Drain treatment K-23725 Cast iron cleaner



# **Codes/Standards**

ASME A112.19.1/CSA B45.2 ASTM F462 IAPMO Certification

#### KOHLER<sup>®</sup> Enameled Cast Iron Bath and Shower Base Lifetime Limited Warranty

See website for detailed warranty information.

#### **Available Colors/Finishes**

Color tiles intended for reference only.

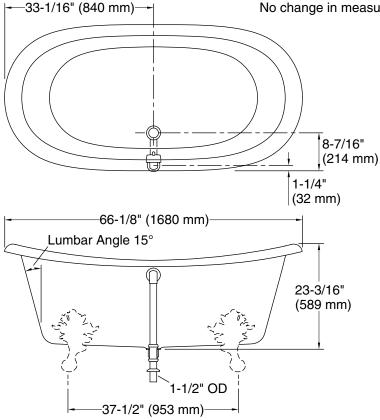
#### Color Code Description

0 White





# Artifacts™ 66-1/4" x 32-1/2" freestanding bath K-21000-W

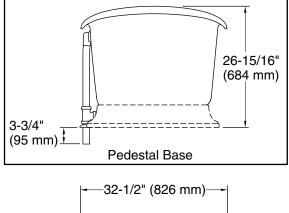


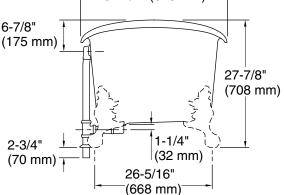
# **Technical Information**

All product dimensions are nominal.

Drain location:	Center
Basin area, bottom:	48-15/16" x 24-3/4" (1243 mm x
	629 mm)
Basin area, top:	58-11/16" x 27-13/16" (1491 mm x
	706 mm)
Weight:	396.2 lbs (179.7 kg)
Minimum floor load:	90 lbs/ft² (439.4 kg/m²)
Water depth:	14-3/8" (366 mm)
Water capacity:	69 gal (261.2 L)
Template:	Footprint, 1344921-7, required, not included

#### No change in measurements if connected with drain illustrated. (K-7159)





#### Notes

Measure your actual product for rough-in details.

Install this product according to the installation instructions.

The hot water supply should be 70% of the capacity of the bath or greater. Installations will vary.

