

## Anthem™

# Two-outlet thermostatic valve control panel **K-26346W-9**

#### **Features**

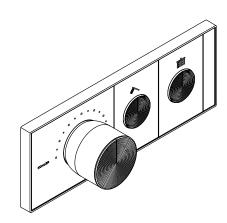
- Trim plate includes temperature control knob with integrated adjustable high-temperature limit stop and shower outlet on/ off buttons.
- When pressed once, shower outlet turns on and button pops out, becoming a knob for water flow adjustment.
- When pressed back in, water turns off and outlet button aligns with control plate surface; flow setting remains intact.
- High-temperature limit setting for added safety.
- Low-profile design with easy-to-clean water-resistant casing.
- Requires two-port thermostatic valve with integral volume control (sold separately).
- Handles up to 8 gpm (30.3 lpm) flow capacity (rate may vary by installation).

#### Installation

Mounts on finished wall surface.

#### **Required Products/Accessories**

K-26340W Two-port thermostatic valve w/ integral volume control



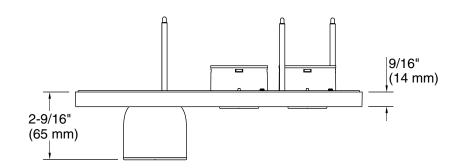
### Codes/Standards

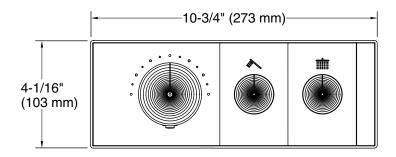
None Applicable

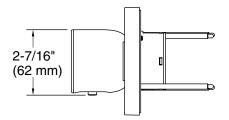
See website for detailed warranty information.











#### **Technical Information**

All product dimensions are nominal.

