

Conceal™ Dual-flush faceplate K-31209T-PNE

Features

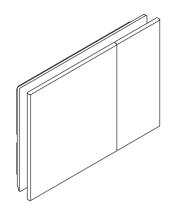
- For use with KOHLER® in-wall tank and carrier system (sold separately)
- Water-saving dual-flush faceplate offers two flushing options
- Pneumatic manual flush buttons feel soft and smooth to the touch
- Faceplate is easily removed, allowing access to inner tank and flush valve for service

Material

Durable metal construction

Installation

- Wall-mount
- Choice of installation position to suit user habits



Codes/Standards

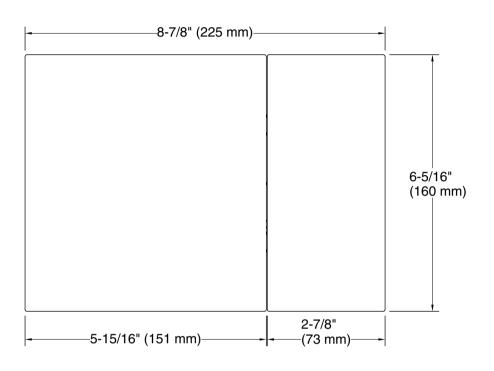
Plumbing Standards QB/T 1560

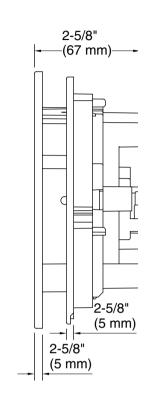
See website for detailed warranty information.











Technical Information

All product dimensions are nominal.

Material: Brass/Plastic

Notes

Install this product according to the installation instructions.

