

# 29" undermount single-bowl workstation kitchen sink K-33661-PC

#### **Features**

- 30" (762 mm) minimum base cabinet width
- Single bowl
- 5-1/2" (140 mm) bowl depth for easy accessibility
- Right rear drain placement increases workspace in the sink and storage space underneath
- Rounded 3/8" (10 mm) corners are easy to clean
- SilentShield® sound-absorption technology offers quieter performance
- All included accessories nest neatly together for easy storage when not in use
- Included accessories: cutting board, drain board, colander / drying rack, soaking bin with drain, stainless steel bottom sink rack, drain cover
- Sink drain and strainer sold separately



Premium 16-gauge stainless steel

### Installation

- Undermount
- Installation hardware and templates included

## **Recommended Products/Accessories**

K-35484 Three-piece workstation sink prep bowl set

K-35487 Three-piece ice bucket set

K-35488 Ice bucket holder

K-35489 HDPE cutting board

K-35491 Marble serving tray

K-35485 Workstation sink cover

#### **Optional Products/Accessories**

K-8801 Sink drain and strainer with tailpiece

K-11352 Disposal Flange with Stopper

K-23729 Stainless steel cleaner

K-35492 Bar sink cover

### Included Components

K-35478 Three-piece workstation sink accessory set

K-35480 Hardwood cutting board

K-35482 Drain cover



ADA

#### Codes/Standards

ASME A112.19.3/CSA B45.4 ADA ICC/ANSI A117.1

## KOHLER® Stainless Steel Sinks Lifetime Limited Warranty

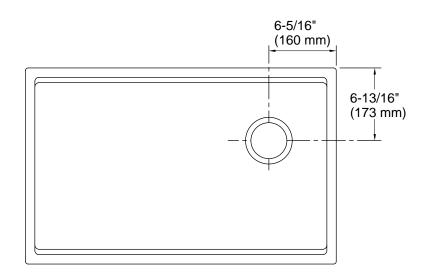
See website for detailed warranty information.

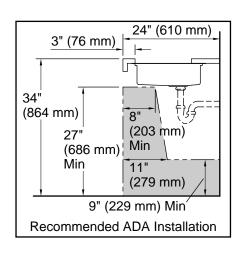


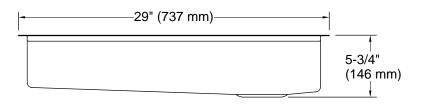


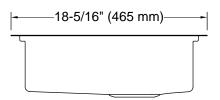


# 29" undermount single-bowl workstation kitchen sink **K-33661-PC**









#### **Technical Information**

All product dimensions are nominal.

Basin configuration: Single Bowl

Min. base cabinet 30" (762 mm)

width:

Bowl area (Basin Length: 27-1/4" (692 mm) #1): Width: 15-9/16" (395 mm) Bowl depth: 5-1/2" (139 mm)

Water depth: 5-1/2" (139 mm)

Drain hole: 3-3/4" (94 mm)

Template: Undermount, 1564887-7, required,

included

#### **Notes**

Install this product according to the installation instructions.

"NOTICE: Countertop manufacturer or cutter must use the cut-out template provided with the product, or a current one provided by Kohler Co. (call 1- 800-4KOHLER). Kohler Co. is not responsible for cutout errors when the incorrect cut-out template is used."

ADA compliant when installed to the specific

requirements of these regulations.

