Environmental Product Declaration San Raphael® K-3597

Comfort Height[®] one-piece elongated 1.0 gpf toilet with Pressure Lite[®] flush technology and left-hand trip lever

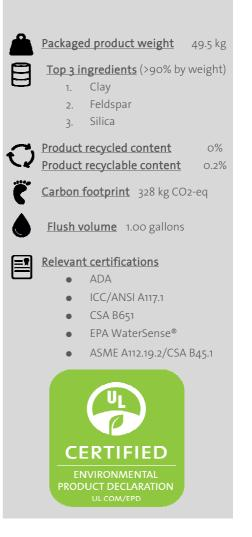


WHEN IT COMES TO BELIEVING IN BETTER,, EVERY BIT COUNTS.

We believe that the path to a better place is a constant endeavor. Every day nearly 30,000 Kohler associates worldwide are moving forward. And we believe positive steps, big or small, ours or yours, are worth celebrating and sharing.




This San Raphael toilet brings the elegant contemporary style of a low-profile, onepiece toilet to your bathroom or powder room. Designed with pressure vessel technology, this toilet delivers commercialgrade flushing. Its sitting height and ergonomic, elongated bowl ensure extra comfort.



San Raphael® K-3597 Vitreous Sanitary Ceramic Ware

This document is an environmental product declaration (EPD) in accordance with ISO 14025. EPDs rely on Life Cycle Assessment (LCA) to provide information on a number of environmental impacts of products over their life cycles. At Kohler, we believe that the path to a better place is a constant endeavor. Our Design for Environment program, embedded within the Kohler New Product Development culture, considers environmental impact at each stage of a product's existence - from the activities of our suppliers through the end of the product's useful life. When we design products with the environment in mind, we believe that every choice counts.



PROGRAM OPERATOR						
DECLARATION HOLDER	Kohler					
DECLARATION NUMBER	4786429138.107.1					
DECLARED PRODUCT	San Raphael® K-3597					
REFERENCE PCR	PCR for Building-Related Products and Services. Adapted for UL Environment from the range of Environmental Product Declarations of Institute Construction and Environment e.V. (IBU). Part A: Calculation Rules for the Life Cycle Assessment and Requirements on the Project Report. Part B: Requirements on the EPD for Sanitary Ceramics					
DATE OF ISSUE	16-Oct-14					
PERIOD OF VALIDITY	5 Years					
CONTENTS OF THE DECLARATION	bout building physics d the material's origin acturing ons					
The PCR review was conducted b	у	The Independent Expert Committee, SVR				
This declaration was independent 14025 by Underwriters Laborator	Jund hicholse					
INTERNAL	UL Environment					
This life cycle assessment was ine with ISO 14044 and the reference	Thomas Gloria, Life-Cycle Services, LLC					

1 Exclusions: EPDs do not indicate that any environmental or social performance benchmarks are met, and there may be impacts that they do not encompass. LCAs do not typically address the site-specific environmental impacts of raw material extraction, nor are they meant to assess human health toxicity. EPDs can complement but cannot replace tools and certifications that are designed to address these impacts and/or set performance thresholds, e.g., Type 1 certifications, health assessments and declarations, environmental impact assessments, etc. Accuracy of Results: EPDs regularly rely on estimations of impacts, and the level of accuracy in estimation of effect differs for any particular product line and reported impact. Comparability: EPDs are not comparative assertions and are either not comparable or have limited comparability when they cover different life cycle stages, are based on different product category rules or are missing relevant environmental impacts. EPDs from different programs may not be comparable.



San Raphael® K-3597 Vitreous Sanitary Ceramic Ware

Product Definition and Information

Product Description



The Comfort Height® one-piece toilet shall be made of vitreous china and 1.0 gpf (3.8 lpf). Toilet shall be 30" (762 mm) in length, 19-1/2" (495 mm) in width, and 21-1/2" (546 mm) in height. Toilet shall have a 9" (229 mm) x 7" (178 mm) water area, and a 12" (305 mm) rough-in. Toilet shall be equipped with Sloan Flushmate® Pressure Vessel. Toilet shall include seat and cover. Toilet shall be less supply.

UL

According

to ISO 14025

THE BOLD LOOK

KOHL

Applications and Uses

- One-piece toilets integrate the tank and bowl into a seamless, easy-to-clean design.
- Elongated bowl offers added room and comfort.
- Comfort Height® feature offers chair-height seating that makes sitting down and standing up easier for most adults.
- 1.0 gallon per flush (gpf).
- Equipped with Sloan Flushmate(R) Pressure Vessel.

Product Standards, Approvals and Certifications

Specified model meets or exceeds the following:

- ADA
- ICC/ANSI A117.1
- CSA B651
- EPA WaterSense®
- ASME A112.19.2/CSA B45.1
- OBC



Base Material Content of the Product

Material	Function	Quantity (% By Weight)
Clay	Slip and Glaze Ingredient	45-55
Feldspar	Slip and Glaze Ingredient	25-35
Silica	Slip and Glaze Ingredient	10-20
Balance	Miscellaneous Hardware and Packaging	5-10





San Raphael® K-3597

Vitreous Sanitary Ceramic Ware

Kohler Operations

Manufacturing Process Description

The body of vitreous ceramic sanitary ware is manufactured by casting slip - a mixture of water, clay, feldspar and silica - into a reusable mold. The cast body is partially dried, sprayed with an aqueous glaze mixture, and fired in a kiln to vitrify the product. An inspection process follows that ensures a singular high level of product quality. Finally, the ware is fitted with non-vitreous components, packaged and shipped.

THE BOLD LOOK OF **KOHLER**

According

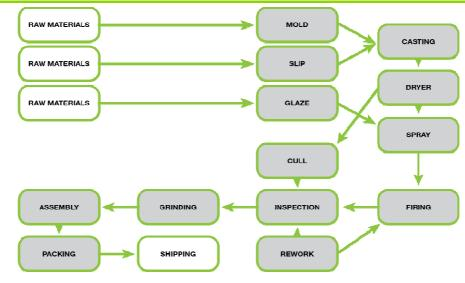
to ISO 14025

Manufacturing Locations



★ = Kohler manufacturing locations with completed SKU-specific Environmental Product Declarations

• = other Kohler manufacturing locations with SKU-specific Environmental Product Declarations in process Not all products are produced in all plants. EPDs for specific models only include data from plants in which they are produced.



Manufacturing Process





San Raphael® K-3597

Vitreous Sanitary Ceramic Ware



Health, Safety and Environmental Aspects during Production

Kohler Safety Management System (KSMS) and Kohler Environmental Management System (KEMS)

Kohler Co. has established program management guidelines for safety, accident prevention and environmental performance. These systems enable Kohler Co. operations to achieve world-class performance. The management systems are based on best management practices, and the application of these programs consistently delivers significant results. Some Kohler Co. locations have elected the additional step of becoming certified to OHSAS 18001 and/or ISO 14001.

Packaging

Vitreous ware is packaged primarily with double-wall corrugated containerboard. When utilized, white exterior wrapping is manufactured with an Elemental Chlorine Free (ECF)/Totally Chlorine Free (TCF) bleaching process. Other packaging materials can include expanded polystyrene (EPS), low density polyethylene bags (LDPE) and honeycomb paperboard blocking.

Corrugated containerboard and honeycomb blocking are 100% recyclable, and collection is available in most municipalities. Other materials are typically recyclable; however, this is dependent on local availability of collection programs.

Consumer Use

Conditions of Use

The majority of product use phase environmental impacts for vitreous ceramic sanitary ware are related to water throughput. It is important to note that water use impacts are assigned to the device that controls water flow rate. For example, a lavatory sink EPD will not include these impacts, as water consumption is controlled by the faucet that is paired with it. Similarly, a toilet bowl EPD will not include water use impacts, as the tank or flushometer it is paired with provides this function. However, a one-piece toilet with integrated tank and bowl will include water use impacts within its EPD.

Reference Service Life

Commercial one-piece toilets are assumed to remain in service for 10 years.

Cleaning and Maintenance

Commerical one-piece toilets are assumed to require 365 cleanings per year with 50 ml of 10% HCL solution. These impacts are included within the product use stage of the LCA.

CO End of Life

Recycle or Reuse

Collection and processing for vitreous product beneficial reuse at end-of-life is possible, but not widely available at the present time.

Disposal

The KOHLER® LCA model assumes the vitreous portion of the product is disposed of in a municipal landfill. Accessory and packaging materials are modeled as landfilled or recycled, depending on typical rates within the United States.





San Raphael® K-3597

Vitreous Sanitary Ceramic Ware

Life Cycle Assessment

Description of Declared or Functional Unit

The functional unit represented here is a single one-piece toilet including the associated packaging and accessories.

To express these impacts in terms of 1 metric ton of product, multiply each result by 20.2.

Cut-off Criteria

.....

This LCA is in compliance with the cutoff criteria specified in the PCR, as no known processes were excluded from this assessment outside of the specific items listed within the "System Boundary" section below.

Allocation

Impacts are allocated to individual products with a unit process approach. Typically, product mass is used to build the impact allocation factors. Product-specific guality data is also employed to match impacts to products.

Background Data

Primary manufacturing data was collected directly from Kohler Co. vitreous manufacturing operations for calendar year 2013. Secondary (supply chain) data was taken from the U.S.-Ecoinvent v2.2 database.

Data Quality

Primary manufacturing data was collected directly from process experts for the five Kohler vitreous plants within North America. Wherever secondary data is used, the study adopts critically reviewed data for consistency, precision and reproducibility to limit uncertainty. The data sources used are complete and representative of North America in terms of the geographic and technological coverage and are a recent vintage (i.e., less than ten years old). Any deviations from these initial data quality requirements for secondary data are documented in the critically reviewed LCA report.

Secondary data primarily references the U.S.-ecoinvent v2.2 database. This database is widely distributed throughout the United States and is referenced within the LCA community. All ecoinvent datasets have been critically reviewed.

When a product is produced at more than one plant, impacts are weighted by unit volume to produce a single result.









ISO 14025

San Raphael® K-3597

Vitreous Sanitary Ceramic Ware

THE BOLD LOOK OF **KOHLER**

According to ISO 14025

CERTIFIED

System Boundaries

Pro	oduct Sta	age		truction ss Stage			U	lse Stag	e			End of Life Stage			e	Benefits and Loads Beyond the System Boundaries
Raw material supply	Transport	Manufacturing	Transport from gate to the site	Construction/ installation process	Use	Maintenance	Repair	Replacement	Refurbishment	Operational energy use	Operational water use	Deconstruction /demolition	Transport	Waste processing	Disposal	Reuse- Recovery- Recycling potential
A1	A2	A3	A4	A5	B1	B2	B3	B4	B5	B6	B7	C1	C2	C3	C4	D
Х	Х	Х	Х	Х	Х	Х	Х	Х	Х	Х	Х	Х	Х	Х	Х	MND

Description of the System Boundary Stages Corresponding to the PCR

(X = Included; MND = Module Not Declared)

LCA Modeling Scenarios

Transport from gate to the building site (A4)							
Name Value Unit							
Liters of fuel	38	l/100 km					
Transport distance	853	km					
Capacity utilization (including empty runs)	89	%					
Gross density of products transported	-	kg/m ³					
Capacity utilization volume factor	89	%					

Installation into the building (A5)						
Name	Value	Unit				
Auxiliary	-	kg				
Water consumption	-	m ³				
Other resources	-	kg				
Electricity consumption	-	kWh				
Other energy carriers	-	MJ				
Material loss	-	kg				
Output substance following waste treatment on-site	-	kg				
Dust in the air	-	kg				
VOC in the air	-	kg				

Use phase reference (B1)							
Name	Value	Unit					
Flushes/day/person	3	-					
Reference service life (RSL)	10	years					

Maintenance (B2)						
Name	Value	Unit				
Information on maintenance	-	-				
Maintenance cycle (cleaning)	3650	Number/RSL				
Water consumption	-	m ³				
Auxiliary	-	kg				
Other resources (cleaning product)	183	kg				
Electricity consumption	-	kWh				
Other energy carriers	-	MJ				
Material loss	-	kg				

Repair (B3)					
Name	Value	Unit			
Information on the repair process	-	-			
Information on the inspection process	-	-			
Repair cycle	-	Number/RSL			
Water consumption	-	m ³			
Auxiliary	-	kg			
Other resources	-	kg			
Electricity consumption	-	kWh			
Other energy carriers	-	MJ			
Material loss	-	kg			

Replacement (B4)/Refurbishment (B5)					
Name	Value	Unit			
Replacement cycle	-	Number/RSL			
Electricity consumption	-	kWh			
Liters of fuel	-	l/100 km			
Replacement of worn parts	-	kg			

Operational energy use (B6) and water use (B7)						
Name	Value	Unit				
Water consumption	41	m ³ /p/RSL				
Electricity consumption	-	kWh				
Other energy carriers	-	MJ				
Equipment output	-	kW				

End of life (C1-C4)						
Name	Value	Unit				
Collected separately	6	kg				
Collected as mixed construction waste	44	kg				
Reuse	-	kg				
Recycling	6	kg				
Energy recovery	-	kg				
Landfilling	44	kg				





San Raphael® K-3597

Vitreous Sanitary Ceramic Ware



CERTIFIED ENVIRONMENTAL PRODUCT DECLARATION VS.LUM/2020

According to ISO 14025

Results of the Assessment

TRACI 2.1 Impact Assessment						
Parameter	Parameter	Value	Unit			
GWP	Global warming potential	328	kg CO ₂ -Eq.			
ODP	Depletion potential of the stratospheric ozone layer	7.50E-05	kg CFC-11 Eq.			
AP Air	Acidification potential for air emissions	1.60	kg SO ₂ -Eq.			
EP	Eutrophication potential	0.74	kg N-Eq.			
SP	Smog formation potential	16.37	kg O ₃ -Eq.			

CML 4.1 Impact Assessment				
Parameter	Parameter	Value	Unit	
GWP	Global warming potential	328	kg CO ₂ -Eq.	
ODP	Depletion potential of the stratospheric ozone layer	6.91E-05	kg CFC-11 Eq.	
AP Air	Acidification potential for air emissions	1.66	kg SO ₂ -Eq.	
EP	Eutrophication potentials	0.38	kg (PO ₄) ³ -Eq.	
POCP	Formation potential of tropospheric ozone	0.079	kg ethane-Eq.	
ADP elements	Abiotic depletion potential for non-fossil resources	2.67	kg Sb-Eq.	
ADP fossil fuels	Abiotic depletion potential for fossil resources	13	MJ, calorific value	

Resource Use			
Parameter	Parameter	Value	Unit
PERE	Renewable primary energy as energy carrier	243	MJ, lower calorific value
PERM	Renewable primary energy resources as material utilization	2.49	MJ, lower calorific value
PERT	Total use of renewable primary energy resources	246	MJ, lower calorific value
PENRE	Nonrenewable primary energy as energy carrier	3692	MJ, lower calorific value
PENRM	Nonrenewable primary energy as material utilization	2053	MJ, lower calorific value
PENRT	Total use of nonrenewable primary energy resources	5745	MJ, lower calorific value
SM	Use of secondary material	0	MJ, lower calorific value
RSF	Use of renewable secondary fuels	0	MJ, lower calorific value
NRSF	Use of nonrenewable secondary fuels	0	MJ, lower calorific value
FW	Use of net fresh water	49	m ³

Output Flows and Waste Categories			
Parameter	Parameter	Value	Unit
HWD	Hazardous waste disposed	0	kg
NHWD	Non-hazardous waste disposed	88	kg
RWD	Radioactive waste disposed	0	kg
CRU	Components for re-use	0	kg
MFR	Materials for recycling	21	kg
MER	Materials for energy recovery	0	kg
EEE	Exported energy	0	MJ, lower calorific value



San Raphael® K-3597

Vitreous Sanitary Ceramic Ware



According to ISO 14025

Interpretation

Due to the high degree of value add within the vitreous product manufacturing process, the Kohler Operations life cycle stage drives most of the environmental impact categories for vitreous ceramic sanitary ware. Exceptions are products that control water flow rate, such as toilet tanks and one-piece toilets, which will see these consumer use phase impacts dominate the product life cycle.

Manufacturing impacts are primarily driven by energy (natural gas and electricity) use. Therefore, projects that improve energy efficiency have been and will continue to be a primary area of focus. Hardware accessories, especially those that contain metals such as brass and steel, also carry a greater contribution toward overall product environmental impact. Mass reduction and material substitution are areas of focus within the supplier operations portion of the product life cycle.

Where applicable, water use reduction efforts will see the greatest return on investment due primarily to the associated reduction in energy required to pump and treat this water. These efforts must be balanced against the product and product system's capacity to operate effectively when less water is available as a motive force.

References

•	PCR Part A	UL Environment and Institut Bauen und Umwelt e.V., Königswinter (pub.): Product Category Rules for Construction Products from the range of Environmental Product Declarations of Institut Bauen und Umwelt (IBU), Part A: Calculation Rules for the Life Cycle Assessment and
		Requirements on the Background Report. July 2014, version 1.3
٠	PCR Part B	UL Environment and Institut Bauen und Umwelt e.V. (IBU). Product Category Rules Part B: Requirements on the Environmental Product Declaration for Sanitary ceramics.
٠	SimaPro 7.2	PRé Consultants. SimaPro Life Cycle Assessment version 7.2 (software).
٠	ISO 14025	ISO 14025:2011-10, Environmental labels and declarations — Type III environmental declarations — Principles and procedures.
٠	ISO 14040	ISO 14040:2009-11, Environmental management — Life cycle assessment — Principles and framework.
٠	ISO 14044	ISO 14044:2006-10, Environmental management — Life cycle assessment — Requirements and guidelines.
٠	EN 15804	EN 15804:2012-04: Sustainability of construction works — Environmental Product Declarations — Core rules for the product category of construction product
٠	WaterSense®	US EPA, Office of Wastewater Management http://www.epa.gov/watersense
٠	ULE 2013	UL Environment, General Program Instructions, 2013.
•	OHSAS 18001	Occupational Health and Safety Management Systems - Requirements
٠	ISO 14001	Environmental Management Systems - Requirements with guidance for use
٠	ADA	Americans with Disabilities Act - Standards for Accessible Design
٠	ICC/ANSI A117.	1 International Code Council - Accessible and Usable Buildings and Facilities
٠	ASME A112.19.	2/CSA B45.1 Ceramic Plumbing Fixtures
٠	CSA B651	Accessible Design for Built Environment

OBC Ontario Building Code Section 3.8 - Barrier-Free Design

Environment

