



59-3/4" x 35-3/4" freestanding bath **K-5701** 

#### **Features**

- Freestanding design creates a striking focal point in your bathing area
- Integral lumbar support on both ends
- Wide ledge on one side is ideal for deck-mount faucet and/or handshower
- Slotted overflow allows for deep soaking

#### Material

Acrylic

## Installation

- Requires K-7271 or K-7272 Clearflo slotted overflow bath drain (sold separately)
- Center drain
- Freestanding

## **Required Products/Accessories**

K-7271 Brass Slotted Overflow Bath Drain

or

K-7272 PVC Slotted Overflow Bath Drain

### **Recommended Products/Accessories**

K-23726 Drain treatment



Codes/Standards CSA B45.5/IAPMO Z124

KOHLER® Plastic Baths and Receptors Lifetime Limited Warranty

See website for detailed warranty information.

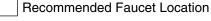


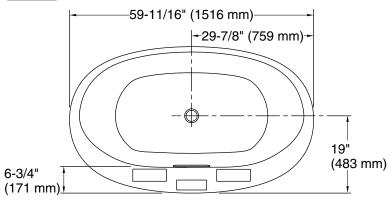


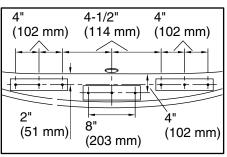


59-3/4" x 35-3/4" freestanding bath **K-5701** 

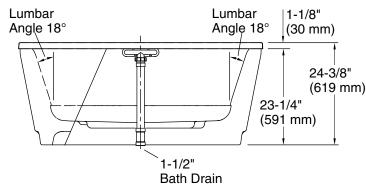
No change in measurements if connected with drain illustrated. (K-7272)

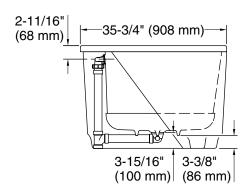






Recommended Faucet Hole Location





## **Technical Information**

All product dimensions are nominal.

Drain location: Center

Basin area, bottom: 43" x 25-5/8" (1093 mm x 651 mm)
Basin area, top: 55-9/16" x 28-3/8" (1411 mm x 720 mm)

Dasiii area, top. 30 3/10 x 20 3/0 (1411 111111 x 7201

Weight: 81 lbs (36.7 kg)

Minimum floor load: 45.4 lbs/ft² (221.7 kg/m²)

Water depth: 16-5/16" (415 mm) Water capacity: 72.017 gal (272.6 L)

Template: Footprint, 1265462, not required, not

included

# **Notes**

Measure your actual product for rough-in details.

Install this product according to the installation instructions.

The hot water supply should be 70% of the capacity of the bath or greater. Installations will vary.

If installing a rim-mount faucet, make sure there is no interference above or below the deck

before drilling any holes.

