

## Iron Works® Historic™

66" x 36" freestanding bath K-710-W

#### **Features**

- Traditional design brings classic, eye-catching style to the bathroom
- Oval basin creates a spacious bathing experience
- Integral lumbar support
- Safeguard® slip-resistant surface provides excellent traction underfoot
- Integral lumbar support

#### Material

- KOHLER® enameled cast iron
- Painted exterior surface smoothness can vary from product to product

#### Installation

- Reversible drain
- Freestanding

## **Required Products/Accessories**

K-1103 ball-and-claw feet

#### **Recommended Products/Accessories**

K-1491 Bath/Whirlpool Pillow K-1601 Bath/whirlpool footstop, removable K-7104 1-1/2" Exposed Bath Drain K-7178 Decorative Bath Drain K-23726 Drain treatment K-23725 Cast iron cleaner



### Codes/Standards

ASME A112.19.1/CSA B45.2 ASTM F462 IAPMO Certification

## **KOHLER® Enameled Cast Iron Bath** and Shower Base Lifetime Limited Warranty

See website for detailed warranty information.

#### **Available Colors/Finishes**

Color tiles intended for reference only.

Color Code Description

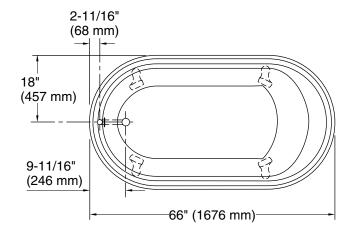
0 White



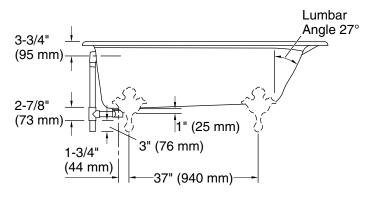


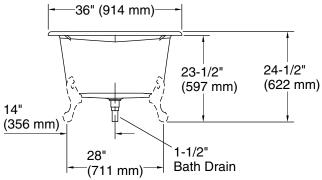
# Iron Works® Historic™

66" x 36" freestanding bath K-710-W



No change in measurements if connected with drain illustrated. (K-7178)





## **Technical Information**

All product dimensions are nominal.

Drain location: Reversible

Basin area, bottom: 47-1/2" x 25" (1207 mm x 635 mm)

Basin area, top: 55" x 29" (1397 mm x 737 mm)

Weight: 350 lbs (158.8 kg)
Minimum floor load: 57 lbs/ft² (278.3 kg/m²)

Water depth: 12-5/8" (321 mm) Water capacity: 64 gal (242.3 L)

#### **Notes**

Measure your actual product for rough-in details.

Install this product according to the installation instructions.

The hot water supply should be 70% of the capacity of the bath or greater. Installations will

vary.

