# **Triton**®



Touchless single-hole lavatory faucet with Insight™ sensor technology, HES-powered, 0.5 gpm K-8046-5A

#### **Features**

- Valvet® valves
- Grid drain with tailpiece
- Wristblade handles
- 1-1/4" (32 mm) spout
- Lower flow aerator options are available
- 2.0 gpm (7.6 lpm) maximum flow rate at 60 psi (4.14 bar)

# CO CO

#### Material

- Brass
- Brass valve bodies

### Installation

For 5-1/2" (140 mm) centers

# **Recommended Products/Accessories**

K-23726 Drain treatment K-23723 Faucet cleaner

## **Optional Products/Accessories**

1160594 .35 gpm Aerator, Large



## Codes/Standards

ASME A112.18.1/CSA B125.1 NSF/ANSI/CAN 61 NSF/ANSI/CAN 372 All applicable US Federal and State material regulations DOE - Energy Policy Act 1992 ADA ICC/ANSI A117.1 CSA B651 **OBC** IAPMO Certification

# **KOHLER® One-Year Limited** Warranty

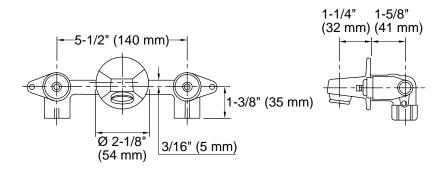
See website for detailed warranty information.

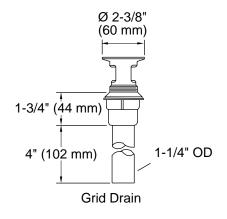


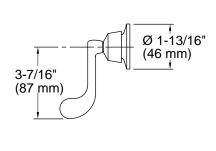


Touchless single-hole lavatory faucet with Insight™ sensor technology, HES-powered, 0.5 gpm

K-8046-5A







## **Technical Information**

All product dimensions are nominal.

Faucet:

Flow rate: 2.2 gal/min (8.3 l/min)

Drain included: Yes
Drain tailpiece Yes

included:

Spout:

Spout reach: 1-1/4" (32 mm)

#### **Notes**

Install this product according to the installation guide.

ADA compliant for handles only.

ADA, OBC, CSA B651 compliant when installed to the specific requirements of these regulations.

